

Republic of Mauritius: Industrial Waste Assessment

Opportunities for Industrial Symbiosis April 2017





















Copyright © United Nations Industrial Development Organisation, 2017, on behalf of PAGE

The report is published as part of the Partnership for Action on Green Economy (PAGE) – an initiative by the United Nations Environment Programme (UN Environment), the International Labour Organization (ILO), the United Nations Development Programme (UNDP), the United Nations Industrial Development Organization (UNIDO) and the United Nations Institute for Training and Research (UNITAR).

This publication may be reproduced in whole or in part and in any form for educational or non-profit purposes without special permission from the copyright holder, provided acknowledgement of the source is made. The PAGE Secretariat would appreciate receiving a copy of any publication that uses this publication as a source.

No use of this publication may be made for resale or for any other commercial purpose whatsoever without prior permission in writing from the PAGE Secretariat.

Citation

PAGE (2017), Industrial Waste Assessment in the Republic of Mauritius: Opportunities for Industrial Symbiosis.

Disclaimer

This publication has been produced with the support of PAGE funding partners. The contents of this publication are the sole responsibility of PAGE and can in no way be taken to reflect the views of any Government. The designations employed and the presentation of the material in this publication do not imply the expression of any opinion whatsoever on the part of the PAGE partners concerning the legal status of any country, territory, city or area or of its authorities, or concerning delimitation of its frontiers or boundaries. Moreover, the views expressed do not necessarily represent the decision or the stated policy of the PAGE partners, nor does citing of trade names or commercial processes constitute endorsement.

PAGE promotes environmentally sound practices globally and in its own activities. This publication is printed on 100% recycled paper. Our distribution policy aims to minimise the carbon footprint.

Acknowledgement

This report was commissioned under the Partnership for Action on Green Economy (PAGE) to guide policymakers in the development of their strategic green industrial policies (SGIP) as they advance their green economies. UNIDO would like to express its gratitude to the PAGE partners – the International Labour Organization, United Nations Development Programme, the United Nations Environment Programme, and the United Nations Institute for Training and Research Institute – for their support and continued collaboration on this project.

The Industrial Waste Assessment in the Republic of Mauritius: Opportunities for Industrial Symbiosis report was authored by an expert team consisting of Simonetta Tunesi, Dinesh Surroop and assisted by Ashvin Sookhur. The team was guided and coordinated by Smeeta Fokeer (UNIDO). The report was reviewed by UNIDO colleagues from the Policy Advice Unit.

The national counterparts for this project was the Industry Division of the Ministry of Industry, Commerce and Consumer Protection, which mobilised the local stakeholders and contributed substantially to the report. Valuable substantive inputs, comments and endorsement were also received from the Ministry of Environment, Sustainable Development and Disaster and Beach Management (including the Solid Waste Management Division and the Pollution Prevention and Control Division), Ministry Of Energy and Public Utilities and PAGE partners. Special thanks are due to Business Mauritius for mobilising the private sector to participate actively in the industrial waste assessment. Special thanks also to the participating enterprises for their interest, collaboration and enthusisasm.

Thank you to Niki Rodousakis for editorial services and to Armin Pournaki for the layout design.

The agencies of the Partnership for Action on Green Economy are grateful for the financial support provided by the European Union as well as the governments of Finland, Germany, Norway, Republic of Korea, Sweden, Switzer-land and the United Arab Emirates.

Industrial Waste Management in Mauritius

Exec	utive Sun	nmary	1
	Main Ty	ypes of Industrial Solid Waste in Selected Industries	2
	Solid W	aste Relevant for Industrial Symbiosis by Industry	4
	Recomi	mendations	6
1	Introdu	uction	8
1.1	Key Issu	ues and Questions Addressed	8
1.2	Differe	ntiation/Linkage to Other Assessments	9
	1.2.1 1.2.2 1.2.3	Waste in the Region Hazardous Waste Inventory (HWI) The Industrial Waste Assessment in Mauritius	9 10 11
2	Policy (Context and Governance Structure	12
2.1	Institut	ional Setting and Coordination	12
	2.1.1	Ministry of Environment, Sustainable Development, and Disaster and Beach Management	12
	2.1.2	Local Authorities (Under the Ministry of Local Government)	12
	2.1.3	Ministry of Industry, Commerce & Consumer Protection	13
	2.1.4	Ministry of Health and Quality of Life	13
2.2	Legal F	ramework	14
	2.2.1	Environment Protection Act 2002	14
	2.2.2	Public Procurement Act	16
	2.2.3	Local Government Act (LGA) of 2011	16
	2.2.4	Ministry of Environment Environment Protection (Standards for Hazardous Waste) Regulations 2001 (Government Notice No. 157 of 2001) Ministry of Environment - Guidance Notes for the Implementation of	16
		Environment Protection (Standards for Hazardous Waste) Regulations 2001	17
	2.2.6	Ministry of Environment – Environment Protection (Industrial Waste Audit) Regulations 2008 (Government Notice No. 255 of 2008)	17
	2.2.7	Local Government (Registration of Scavenging Contractors) Regulations 2004	18
	2.2.8	Local Government (Registration of Recycling and Exporting) Regulations 2013	19
	2.2.9	Local Government (Dumping and Waste Carriers) Regulations 2003	19
	2.2.10	Wastewater (Standards for Discharge of Industrial Effluent into a Wastewater System) Regulations 2004 Environment Protection (Effluent Discharge Permit) Regulations	20
	۷.۷.۱۱	2003, amended in 2004	20
	2.2.12	Consumer Protection (Scrap Metal) (Amendment) Regulations 2016	21
	2.2.13	Further regulations	21

2.3	National Energy Strategies	21
2.4	Waste Management Strategy 2011-2015	22
2.5	Revision of Waste Management Strategy	25
2.6	Extended Producer Responsibility	25
2.7	Basel Convention	25
2.8	Minamata Convention on Mercury	26
2.9	Existing initiatives for Material Efficiency	26
3.	Industrial and Municipal Waste Management (Review of Status Quo)	27
3.1	Industrial Structure	27
3.2	Mauritius' Waste Management in the Regional and Global Context	30
3.3	Analysis of Waste Streams Management	32
	3.3.1 Definition of Waste and Waste Management 3.3.2 Types of Industrial Waste and Current Management 3.3.3 Total Amount of Solid Waste Generated 3.3.4 Composition of Solid Waste 3.3.5 Source Segregation 3.3.6 Storage 3.3.7 Reuse on-site and off-site 3.3.8 Collection 3.3.9 Transportation 3.3.10 Transfer Stations 3.3.11 Resource Recovery 3.3.12 Composting 3.3.13 Other Waste Treatments 3.3.14 Disposal	32 34 35 36 37 37 38 38 38 40 41 41
3.4.	Export of Recyclable Form Mauritius	44
3.5.	Waste Flow Description of Current Waste Management in Mauritius	46
3.6	Cost of Waste Management	49
	3.6.1 Feed-in Tariffs for Electricity Produced at Landfill	50
3.7	Waste Agents	51
	3.7.1 Formal Sector 3.7.2 Informal Sector	51 52
3.8	Preliminary Observations on the Overlap Between the Management of Different Waste Streams	52

4	Method	lology for Conducting an Industrial Waste Assessment in Mauritius	54
4.1	Selectio	n of Industries and Individual Firms	54
4.2	Questio	nnaire and Process Flow Diagram	55
4.3	Site Visi	ts and Filling in of Questionnaires	56
4.4		n of Relevant Waste Types and Estimates of Amounts of Industrial at the National Level	56
	4.4.1 4.4.2	Gross Output Data for Each Industry Turnover of Individual Firms	57 58
4.5	Scaling	Up of the Relevant Waste Types per Industry	59
4.6	Capacit	y Building	59
5	Types o Industri	f Waste Generated and Analysis of Process Flow Diagrams for the es	61
5.1	The Ind	ustries Analysed	61
5.2		aste Types Generated in the Selected Industries and Management Practices	62
5.3	Approx	imate Distribution of Types of Waste per Industry	64
	5.3.1	Approximate Distribution and Quantity of Waste Types in the Food - Poultry Sub-Industry	65
	5.3.2 5.3.3	Approximate Distribution and Quantity of Waste Types in the Food - Seafood Sub-Industry Approximate Distribution and Quantity of Waste Types in the Food -	66
	5.3.4	Beverages and Bottling Sub-Industry Approximate Distribution and Quantity of Waste Types in the Textile	67
	5.3.5	and Wearing Apparel Industry Approximate Distribution of Waste Types and Quantity of Waste in	67
	5.3.6	the Chemical Industry Approximate Distribution and Quantity of Waste Types in the	68
		Printing Industry	69
5.4	Process	Flow Diagrams	69
	5.4.1 5.4.2 5.4.3 5.4.4 5.4.5 5.4.6	The Textile and Wearing Apparel Industry Poultry Sub-Industry Process Flow Diagram Seafood Sub-Industry Bottling and Beverages Sub-Industry Printing and Reproduction of Media Industry Chemical Industry	70 72 73 74 75 76
5.5		Solid Waste Management of Industrial Waste not t for Industrial Symbiosis	76
5.6		ations on the Recovery of Different Types of Waste ted in the Industries Investigated	77

6	Opport	unities for Industrial Symbiosis of the Industries Investigated	78
6.1	Waste F	Relevant for Industrial Symbiosis per Industry	78
	6.1.1 6.1.2 6.1.3	Organic Waste from the Food Industries Cotton Yarn and Fabric and Woollen Fluff from the Textile Industry Wooden Pallets for Reuse and for Energy Recovery	80 80 81
6.2		up R&D Projects and Economic Feasibility Studies for the Recovery of Types Relevant for Industrial Symbiosis	81
6.3	Indicato	ors for Successful Practices of Industrial Symbiosis in Mauritius	82
6.4		se on Solid Industrial Waste to Support Waste Tracking and the s of Indicators	83
7	Recomr	nendations for Strengthening Industrial Symbiosis in Mauritius	86
7.1	Legislat	ion	87
7.2	Strateg	ies at National Level	92
7.3	Institut	onal Setting	93
7.4	Industri	al Waste Audit and Industrial Waste Database	95
7.5		al Organizations' Pro-Active Involvement in Capacity g and R&D Projects	96
7.6	Cost an	d Finance of WM	97
7.7	Recomr	nendations Table	100
Anne	x I:	List of All Companies in the Three Sub-Food Industries	102
Anne	x II:	Questionnaire	103
Attac	hment 1:	Copy of the Questionnaire Provided to Each Firm Visited On-Site	103

Figures

rigure 1: value added distribution across Mauritian manufacturing industries	25
Figure 2: Employment distribution across the Mauritian manufacturing industries	30
Figure 3: Variation in cotton and yarn waste export in relation to 2000	31
Figure 4: Total amount of waste generated in Mauritius	36
Figure 5: Municipal waste composition in Mauritius	36
Figure 6: Location of waste transfer stations and landfill site in Mauritius	39
Figure 7: Amount of waste landfilled (1997-2009)	42
Figure 8: Amount of waste landfilled in Mauritius	43
Figure 9: Global waste trade	44
Figure 10: Average unit price of traded waste	45
Figure 11: Average unit price of traded waste types	45
Figure 12: Waste flows in Mauritius	47
Figure 13: Gross output projection for each industry considered up to 2015	57
Figure 14: Gross output projection for each industry considered up to 2015	57
Figure 15: Approximate percentage distribution of waste types generated in the poultry sub-industry	66
Figure 16: Approximate distribution of waste types in the seafood sub-industry	66
Figure 17: Approximate distribution of waste types in the beverages and bottling sub-industry	67
Figure 18: Approximate distribution of waste types in the textile and wearing apparel industry	68
Figure 19: Approximate distribution of waste types in the chemical industry	68
Figure 20: Approximate distribution of waste types in the printing industry	69
Figure 21: Process flow diagram for the textile industry	70
Figure 22: Process flow diagram for the wearing apparel industry	71
Figure 23: Process flow diagram for the poultry sub-industry	72
Figure 24: Process flow diagram for the seafood sub-industry	73
Figure 25: Process flow diagram for the bottling and beverages sub-industry	74
Figure 26: Process flow diagram for the printing and reproduction of media industry	75
Figure 27: Process flow diagram for the chemical products industry	76

Tables

Table ES1: Types of solid waste registered during industrial waste assessment	3
Table ES2: Estimate of waste amount generated nationally by type of waste	4
Table 1: Industrial distribution of GDP, 2010-2016, Mauritius	27
Table 2: Cumulative annual growth rate (2000-2012) for Mauritius' manufacturing industries	28
Table 3: Mauritian export values in USD and quantities in kg	31
Table 4: Waste transfer stations	38
Table 5: Roles played by different stakeholders in waste management	51
Table 6: Characteristics of selected industries and % of industries represented by the industrial waste assessment	61
Table 7: Solid waste types recorded during industrial waste assessment	63
Table 8: Example of data quality on the amount of different types of waste in a specific industry (six firms)	65
Table 9: Estimate of waste generated nationally per type of waste	78
Table 10: Preliminary proposal for values to be used in an industrial waste database	84
Table 11: Partial list of definitions taken from the EU Framework Directive on Waste (2008/98/EC)	90
Table 12: Example of definitions for the main WM operations that enter solid WM (taken from EU Directive 2008/98/EC)	91
Table 13: Recommendations	100



Abbreviations

BM	Business Mauritius
EMP	Environment Management Plan
EPR	Extended Producer Responsibility
ILO	International Labor Organization
MEPU	Ministry of Energy and Public Utilities
MoBEC	Ministry of Business, Enterprise and Cooperatives
МоЕ	Ministry of Environment, Sustainable Development and Disaster and Beach Management
MoFED	Ministry of Finance and Economic Development
МоН	Ministry of Health and Quality of Life
Mol	Ministry of Industry, Commerce and Consumer Protection
MoLG	Ministry of Local Government
NSIC	National Standard Industry Classification
PAGE	Partnership for Action on Green Economy
SC	Steering Committee
	Solid Waste Management Division (of the Ministry of Environment, Sustainable Development and Disaster and Beach Management)
UNDP	United nations Development Program
UNEP	United Nations Environmental Program
UNIDO	United Nations Industrial Development Organization
UNITAR	United Nations Institute for Training and Research
WEEE	Waste Electrical and Electronic Equipment
WM	Waste Management



Executive Summary

Mauritius had experienced fast sustained growth since the 1980s, improving the general economic welfare of the country and qualifying the island as an upper-middle income country. The government's legitimate medium term objective is to achive the high income level status, which it enumciates in a Vision 2030 document. The vision is for a "rich, inclusive and sustainable country where everyone is thriving". A revamped and dynamic manufacturing base is being put forward as one of the core pillars of this economic growth. This revamped manufacturing industry is required to be more competitive on the world market stage, but it also has to be inclusive and sustainable, with more renewable energy and less fossil fuel use and pollution.

The Partnership for Action of Green Economy (PAGE) is committed to helping countries put sustainability at the heart of economic policy and practice to advance 2030 Agenda for Sustainable Development. Mauritius joined PAGE in mid-2014 and PAGE has been working with the Mauritian government, as well as private sector and civil society actors, on a series of technical support programmes such as promoting green skills and entrepreneurial development, drafting the Marshall Plan against poverty and social exclusion, and mobilizing finance for sustainable development. It is in this context that this project on the assessment of industrial waste for industrial symbiosis evolved.

To develop a sustainable manufacturing process, it is necessary to minimise both inputs of resources, ideally coming from sustainable sources, to the industry and waste arising from the industry. Once the manufacturing process has been optimised, a waste hierarchy from the most to the least management preferred option is adopted to effectively deal with waste arising from every source. The order of management priority is: Reuse, Recycle, Recover energy, and Disposal in landfill.

In this Industrial Waste Assessment, the main aims are to:

- quantify the amount and main categories of industrial waste currently being generated in the main selected industries of Mauritius; and
- identify opportunities to set up industrial symbiosis projects and programmes.

The overall goal is to define which types of the industrial waste are still of value to the same or to a different industry, how they can be reused, recycled or if energy can be recovered from them.

The methodology and tools adopted in the industrial waste assessment in Mauritius to identify types and amounts of waste at the national scale per year by each of the selected industries were:

- a questionnaire, to be filled by individual firms listing their waste types, was formulated with contributions from all stakeholders participating in a Steering Committee specifically set up for the project;
- on-site visits were made to 23 firms from the following industries: Manufacture
 of textile and wearing apparel; Chemicals and chemical products; Printing and
 reproduction of recording media; Manufacture of food products Poultry, Seafood,
 Beverages and bottling;
- selection of types of solid waste which could form part of an industrial symbiosis approach as a first of its kind, for this industrial waste assessment it was deemed more relevant to concentrate on solid waste, which would not require any pretreatment before undergoing reuse/recycle/recover;
- analysis of data available from statistics offices for each industrial sector's gross output and from the Business Registration Department for each firm's turnover. These gross output and turnover data were used to estimate the amounts of relevant waste types generated annually at the national scale in each industrial sector (scaling-up).

In order to operationalise any industrial symbiosis activity based on these and future findings, a review of the legislative, institutional and technical framework was carried out to identify any barriers to the recovery of materials and energy from industrial solid waste.

This Industrial Waste Assessment project also delivered capacity building to deepen, for the industrial management, the knowledge of the legislative framework related to waste management. During this activity, a common forum of discussion between private and public actors proved to be a much needed platform for the different stakeholders to exchange their views and expertises on the development of an integrated waste management system in Mauritius.

Main Types of Industrial Solid Waste in Selected Industries

Based on the industrial waste assessment methodology described above, industrial solid waste generated at industrial sites can be classified as follows:

- solid waste that can undergo material and/ or energy recovery within the framework of industrial symbiosis projects;
- solid waste similar to municipal waste which, following collection and transport by the firm, enter the municipal waste stream and are eventually disposed at the Mare Chicose landfill;
- industrial solid waste (such as plastic bags containing residuals) which differ from municipal waste but are mixed with general waste and following collection, enter the municipal waste stream and are disposed at the Mare Chicose landfill;
- solid waste already introduced into the recovery supply chain because they are collected by registered recyclers, such as: paper and cardboard, plastic films and bags, wooden pallets, used oil, etc.;
- solid waste collected by informal recyclers and individuals, mainly for reuse, such as plastic bags and drums, carton boxes, etc.;
- potentially hazardous solid waste stored in dedicated areas, which will be transferred to the Interim Hazardous Waste Storage Facility against payment, once in operation, where it will be stored and prepared for shipment;
- hazardous solid waste exported: the Basel Convention, which Mauritius signed, requires permits/clearance to be obtained from the relevant authorities prior to exporting such waste;
- potentially hazardous electronic waste, currently being stored, such as neon lamps.

The different types of solid waste that have been identified in each industry and the current means of waste management for each of these are listed in greater detail in Table ES1; the different types of solid waste that are common to all industries assessed in this study are presented as well.

Table ES1: Types of solid waste registered during industrial waste assessment

Sector	Solid waste	Current Management
	Organic waste from poultry (including offal, feathers, head, contaminated birds, feet, blood, fat)	Material recovery to produce flour for pet food Landfill
Food - poultry	Carton boxes / paper	Landfill: too dirty to be recycled
, , , , , , , , , , , , , , , , , , , ,	Plastics	Landfill: too dirty to be recycled
	Faeces and farm waste	Composted and compost to local market
	Organic waste from fish (including whole dead fish, fish bones and fish internal waste)	Landfill
Food - sea-food	Fish food packaging (plastics)	Landfill: too dirty to be recycled
	Salt	Landfill
	Used Oil	Recycling
	HDPE	Recycling
	Organic waste, including plastics	Landfill
	Carton boxes	Recycling
	Milk powder packaging (composite bag made of paper and plastics)	Recycling
Food - bottling		Recycling
	Metal drums	Reuse
	Scrap metal	Recycling
	Paper	Recycling
		Recycling
	Glass bottles and debris	Landfill
	Yarn and cotton fabric	Recycling
Textile and	Woollen fluff	Landfill
wearing apparel		Storage
	Obsolete chemicals	Landfill
	Chemical waste	Storage
Chemical	Metal drums	Reuse (after cleaning in firm)
	Aluminium plates	Recycling
Printing	Paper to be kept confidential	Landfill
_	Plastic toner container	Storage
	General waste (canteen, offices, sweepings)	Landfill
	Carton boxes / paper	Recycling
	Plastics	Recycling
		Reuse
All sectors	Wooden pallets	Recycling
	Exhausted oil	Recycling
		Recycling
	E-waste, batteries, lighting equipment	Storage (if potentially hazardous)
	Scrap metals	Recycling

Solid Waste Relevant for Industrial Symbiosis by Industry

This industrial waste assessment showed that among the industries investigated, the ones generating waste of a sufficiently high grade to enter industrial symbiosis projects were:

- food; and
- textile and wearing apparel.

The results of the estimate of the amounts generated nationally by type of waste are presented in Table ES2.

Table ES2: Estimate of waste amount generated nationally by type of waste

Sector	Solid Waste Type	Amount for the 23 individual firms (t/year) (data from the questionnaires)	already recovered in the 23 firms (data from the questionnaires)	amount estimated for IS per ENTIRE industry (t/ year) (results of the scaling-up exercise)	Industrial Symbiosis opportunities
Food (poultry)	Organic waste from poultry (including offals, feathers, head, contaminated birds, feet, blood, fat)	6,855	3,000 (estimated)	7,300	Production of pet food Anaerobic digestion with energy recovery
Food (seafood)	Organic fish waste	35	No recovery at present	1,400	Production of pet food Omega oil production
Textile and wearing apparel	Cotton, yarn and fabric, woollen fluff	1,265	Almost all yarn and fabric waste is currently recycled, a small fraction is recovered as energy.	8,000	Energy recovery Material recovery in the building industry
Poultry Textile Chemical	Wooden pallets	60 (this estimate is affected by high uncertainty)	Wooden pallets are generally reused, repaired, only when needed they are sent for recycling, or occasionally used as an energy source.	300	Energy recovery Artisanal re-use and recycling

Opportunities

The results of the industrial waste assessment highlight that specific types of R&D projects could be carried out in the industries investigated to assess the feasibility of expanding or creating production lines of new materials from the following solid waste:

- **Textile material**: an R&D project could be initiated to investigate the fuel characteristics of textile waste with regard to the impact on air emissions and energy recovery equipment (e.g. boiler): the effectiveness of fume abatement systems must be verified when the fuel composition is modified; the corrosion or slagging problems caused to the boilers must also be determined to ensure lasting operation;
- Textile material: the possibility of using cotton and wool fabrics to domestically produce building materials for thermal and/or noise insulation could be investigated in an R&D project. The recycling industry could also be involved in this type of project.
- Organic food waste: the recovery of organic waste for pet food production could be increased by connecting specific firms with the industries already producing pet food and operating in Mauritius.
- Organic food waste: the possibility of producing omega oil from seafood waste was also investigated and it appears that this industry opens up promising prospects for further R&D projects.

 The industrial waste assessment has initiated discussions between firms involved in the seafood industry where waste from one firm can be used as raw material by another. The firms preliminarily agreed to collaborate, however, further assessments need to be carried out to verify the future amount of waste generated.
- Organic food waste: the technical and commercial feasibility of using organic food
 waste in energy recovery projects in connection with other types of organic waste,
 such as municipal waste collected separately, mainly using anaerobic digestion
 technologies, could also be investigated in specific research projects, with a mediumterm time reference.
- Wooden pallets: when wooden pallets reach their end of life, they could be used in energy recovery projects. A technical and commercial feasibility project is necessary to define the amount available in the entire industrial sector and the possibility of using them in energy recovery projects. It must also be mentioned that the reuse of wooden pallets for the production of household objects in Mauritius has recently been initiated by a recycling enterprise.

Constraints

In the course of the industrial waste assessment, the staff of firms visited demonstrated high technical expertise and was fully proficient to classify the different waste streams, quantify them, and undertake the waste assessment required for industrial symbiosis.

At the same time, no specific institutional or legislative obstacles that could potentially hamper these industrial symbiosis projects in its initial stages were identified.

The overall policy context could nonetheless evolve to become more conducive to industrial symbiosis; the necessary measures to address the constraints can be summarized as:

- strengthening the overall framework for the recovery of material and energy from every type of waste;
- furthering the investigation on type, amount, and characteristics of industrial waste and making the best use of information already available.

These constraints not only require the initiation of industrial symbiosis projects to be supported by private industrial actors, but also that the framework conditions which could improve the overall recovery of these types of industrial waste be put in place by the public sector.

Recommendations

This preliminary industrial waste assessment identifies new opportunities for reuse/recycling and recovery while also addressing the effectiveness of Mauritius' current legislative and institutional conditions relevant for waste management and environment protection. This analysis underscored the need to homogenize the different acts that have been introduced in the last few years by different ministries.

In addition to this assessment, the description of the current system of waste management at the national scale highlights that landfilling is the prevailing solution for municipal waste, and that recovery of industrial waste is voluntarily being carried out by individual firms.

To address these concerns and support the implementation of recovery activities of both materials and energy from industrial waste and the development of industrial symbiosis projects, a set of recommendations was issued:

2	Analysis of the lessons learnt in implementing WMS-2011: difficulties encountered and selection of positive factors Assess the feasibility of adopting extended	MoE MoLG Local Authorities	Short term
		Authorities	1
3	producer responsibility to packaging aside from WEEE	MoE MoFED	Medium term
	Provide for a unique legal definition of waste	MoE	Short term
1	Provide for a clear legal definition of each WM phase	MoE and MoLG	Short term
5	Integrate the wm strategy with the energy strategy and assess the role of efficient WM in reducing greenhouse gas emissions	MoE MEPU	Short term
5	Integrate industrial flows of similar characteristics with flows of municipal waste in recovery and treatment processes	МоЕ	Medium term
7	Feasibility study for the introduction of segregated collection of organic waste, of municipal waste and in selected industries	MoE MoLG BM	Short term
3	Homogenize waste legislation and better define institutional responsibilities Consider the possibility of creating a single enforcing agency	MoE MoLG MoH	Medium term
9	Monitoring of policies based on specific indicators	MoE	Short term
10	Revise industrial waste audit procedures and forms	MoE	Short term
11	Set-up a database on industrial waste	МоЕ	Medium term
12	The SC will remain operational to support R&D and implement recommendations	Mol / BM	Short and medium term
13	Capacity building towards other firms and SMES Support further research & development projects	Mol/MoE / MoBEC BM Research institutions	Short and medium term
14	Establish a recyclers association	Recyclers /BM Mol / MoE	Short term
15	Define the structure of WM costs and the cost of managing industrial waste incurred by the public sector	MoE MoLG	Short term
16	Separate WM taxes from other taxes Clarify mechanism for feed-in tariffs	MEPU MoFED	Medium term
77	3	characteristics with flows of municipal waste in recovery and treatment processes Feasibility study for the introduction of segregated collection of organic waste, of municipal waste and in selected industries Homogenize waste legislation and better define institutional responsibilities Consider the possibility of creating a single enforcing agency Monitoring of policies based on specific indicators Revise industrial waste audit procedures and forms Set-up a database on industrial waste The SC will remain operational to support R&D and implement recommendations Capacity building towards other firms and SMES Support further research & development projects Establish a recyclers association Define the structure of WM costs and the cost of managing industrial waste incurred by the public sector Separate WM taxes from other taxes Clarify mechanism for feed-in tariffs	characteristics with flows of municipal waste in recovery and treatment processes Feasibility study for the introduction of segregated collection of organic waste, of municipal waste and in selected industries Homogenize waste legislation and better define institutional responsibilities Consider the possibility of creating a single enforcing agency Monitoring of policies based on specific indicators Revise industrial waste audit procedures and forms Set-up a database on industrial waste The SC will remain operational to support R&D and implement recommendations Mol / BM Capacity building towards other firms and SMES Support further research & development projects Support further research & development projects Establish a recyclers association Define the structure of WM costs and the cost of managing industrial waste incurred by the public sector Separate WM taxes from other taxes MEPU Mol / Moe MEPU Clarify mechanism for feed-in tariffs

1 Introduction

1.1 Key issues and questions addressed

The PAGE initiative was launched in Mauritius in April 2014, with a follow-up joint inception mission in July 2014 that brought together various parts of government, including environment and sustainable development experts, economy and finance, industry, employment as well as social partners, academia and development agencies. Working at the policy and strategic levels, PAGE in Mauritius aims to support government policy objectives under the Green Economy Action Plan (GEAP). It is in line with the Government Vision 2030 which addresses complementary dimensions of stimulating green investments and policy reforms to deliver sustainable growth, job creation and poverty eradication.

As part of the inception phase, there was strong private sector demand for an industrial symbiosis project. In response to this request, UNIDO in collaboration with the Ministry of Industry, Commerce & Consumer Protection (Industry Division), henceforth referred to as Mol, designed an Industrial Waste Assessment to determine the feasibility of industrial symbiosis in Mauritius. In January 2016, the Government of Mauritius, through the Cabinet, took note of the implementation of the industrial waste assessment which was launched in February 2016.

A national Project Steering Committee (PSC), co-chaired by the Ministry of Industry, Commerce & Consumer Protection and Business Mauritius (BM), was set up in January 2016 to supervise the implementation of the Industrial Waste Assessment (IWA) project and to endorse the scope of the study. The Project Steering Committee consisted mainly of:

- Ministry of Industry, Commerce & Consumer Protection
- Ministry of Finance & Economic Development
- Ministry of Environment, Sustainable Development, Disaster and Beach Management
- Ministry of Energy & Public Utilities
- Wastewater Management Authority
- United Nations Resident Coordinator's Office
- Mauritius Chamber of Commerce & Industry
- Business Mauritius.

A Technical Working Group (TWG), a sub-committee of the Steering Committee, was set up and was chaired by the Ministry of Industry, Commerce & Consumer Protection. The TWG consisted of:

- Ministry of Environment, Sustainable Development, Disaster and Beach Management
- Wastewater Management Authority
- Business Mauritius
- UNIDO local team.

The aim of the project is to stimulate industrial symbiosis through the establishment of a recycling industry and a circular economy in Mauritius. The project also envisages a review of the legislative framework to develop specific industrial waste policy recommendations, which have been validated by stakeholders to help Mauritius shift towards a greener and more competitive economy.

The main objectives of the Industrial Waste Assessment project are to:

- develop a methodology to identify, characterize¹ and quantify different waste streams generated by industrial activities in Mauritius, thus supporting the identification of opportunities for the launch of industrial symbiosis programmes;
- assess the legislative framework to identify gaps in the country's regulatory framework and propose a set of key policies to facilitate the management of industrial solid waste and the recovery of materials and energy from industrial solid waste;
- address capacity building by setting up a discussion forum in collaboration with local experts and provide training on conditions that favour industrial symbiosis and the building of an integrated waste management framework.

The industrial waste assessment project in Mauritius also considered the establishment of a waste databank and the development of performance indicators to facilitate the monitoring and evaluation of any subsequent industrial waste management schemes which may follow from this study.

1.2 Differentiation/Linkage to other assessments

Below is a review of previous studies that have addressed the quantification of waste in Mauritius.

1.2.1 Waste in the Region

The "Etude de Diagnostic pour une gestion optimisée des déchets dans l'ocean indien" carried out by the Indian Ocean Commission in 2014, covered hazardous waste (such as batteries, E-waste, PCBs) and waste with a high valorisation potential in terms of material recovery to define the feasibility of establishing regional policies.

The study positions Mauritius among the countries in the region as having a *structured* waste management framework characterised by:

- the presence of specific regulations on solid waste
- the fact that local authorities have a specific role in waste management
- the existence of a mechanism for funding costs and investments
- specific techniques that have been adopted: this refers to the presence and management of transfer stations
- involvement of the private sector, but only to a limited degree
- the service is managed as a public service, thus attention is given to the quality of the service being provided.

In the context of this project, waste characterization does not involve sample collections or laboratory analysis: here, it involves classifying the type of waste on the basis of its industrial production process and estimating the amount produced annually by the firms visited and the yearly amount generated by the industrial sector as a whole (if possible, on the basis of available statistical data).

The study underlines the economic role of several actors and highlights the role of the informal sector in the waste valorisation chain. Even though the analysis mainly refers to the situation of Madagascar and Comoros, where the WM system is only in the *emergent* state and the informal sector therefore plays a greater role in it, this PAGE study found that the informal sector operating in WM in Mauritius is involved in the recycling of certain types of industrial waste (e.g. carton boxes) and is also involved in some good practice of reuse (e.g. plastic drums, after cleaning, for gardening in community buildings).

The study showed that Mauritius has already established a supply chain for the valorisation of waste oil.

The study's major recommendation was to strengthen the institutional framework and the collection and recovery activities for electronic waste, car batteries, pesticides, tyres, as well as setting up appropriate framework conditions for the valorisation of paper, plastics and ferrous metals.

1.2.2 Hazardous Waste Inventory (HWI)

The study "Hazardous Waste Inventory report for Mauritius" carried out by the Ministry of Local Government and Outer Islands and the Africa Institute for the Environmentally Sound Management of Hazardous and Other Waste in 2012, compiled a national inventory of hazardous waste generation – of both solid and liquid waste - in Mauritius. The objectives of the Inventory were to:

- identify industrial and non-industrial hazardous waste generating industries in Mauritius;
- collect and compile data to estimate hazardous waste generation by source and type, as listed in the European Waste Catalogue, prepare inventories of hazardous waste generated annually in Mauritius with forecasts on the trend of waste generation;
- collect and compile data to estimate hazardous waste stored by industrial and non-industrial facilities in Mauritius;
- assess current levels of hazardous waste handling and management practices in Mauritius and quantify the amount of hazardous waste being treated/disposed;
- characterize and classify hazardous waste generated/stored by industrial and nonindustrial facilities based on the Basel Convention classification scheme;
- classify and group hazardous waste generated/stored in categories based on considerations of similar recycling, treatment and disposal methods;
- establish a list of hazardous waste generators and hazardous waste considered a priority for sustainable hazardous waste management.

The HWI study was based on a questionnaire which was sent to different companies and organizations, field visits carried out to collect data and consultation of Industrial Waste Audit reports.

The study produced a table summarizing the amount of potentially hazardous waste estimated to be generated by each industry.

Conclusions that are relevant for this industrial waste assessment relate to:

- used oil "the recovery of used oil generated island-wide should be improved with a more effective collection system. Some large generators of used oil (e.g. CEB, large vehicle maintenance facilities, textile manufacturing, sugar industries, edible oil refineries, and petroleum companies) have already set up storage and collection systems at their premises"; and
- E-waste: "To increase the recycling rate of e-waste, several alternatives can be considered:
 - a recycling fee to be charged by the vendors to customers up front when they purchase the electronic equipment or its accessories. The vendors should have a storage facility for these e-wastes where customers can deposit them at no cost when they are no longer used or functional. The vendors can then contact and pay the recycling company for the collection of e-waste.
 - The government can plan to collect e-waste on specified dates in the country at no cost to the generators, with the support from some companies in the private sector and then pay the recycling company for collection".

1.2.3 The Industrial Waste Assessment in Mauritius

This PAGE study differs from previous ones as it investigates the feasibility of setting up an industrial symbiosis framework with existing industrial waste.

The main objectives are, therefore, to conceptualize and implement a methodology to:

- identify and quantify the different waste streams generated by the main industrial processes in each industry: by means of reconstructing a process flow diagram;
- discuss uncertainties associated with the quantification of the flows of different industrial waste types, in particular those that can undergo industrial symbiosis;
- identify the technical conditions and governance framework required to support the recovery of materials and energy from waste;
- identify the relevant actors and provide a basis for discussion as well as for the identification of necessary measures.

Having performed on-site visits to firms from five selected industrial sectors, this industrial waste assessment is able to:

- identify the specific types of waste generated in industrial activities in five selected industries, which could undergo material and energy recovery;
- estimate the available annual amount of each type of waste;
- identify which industrial waste from these five industries is already, even if only partially, being recycled and reused;
- identify other waste flows which can undergo different material and energy recovery and suggest integration with municipal waste management.

2 Policy Context and Governance Structure

2.1 Institutional Setting and Coordination

2.1.1 Ministry of Environment, Sustainable Development, and Disaster and Beach Management

The **Solid Waste Management Division** of the Ministry of Environment, Sustainable Development, and Disaster and Beach Management is responsible for environmental protection and public health through proper management of solid and hazardous waste. Its major functions are:

- formulation of policies and strategies for the environmentally sound management of municipal solid waste and other waste streams, including hazardous waste;
- implementation of projects and programmes for the environmentally sound management of municipal solid waste and other waste streams, including hazardous waste;
- operation and management of waste management facilities, namely transfer stations, sanitary landfills and interim hazardous waste storage facilities;
- enforcement of the Environment Protection (Standards for Hazardous Waste) Regulations of 2001, the Environment Protection (Collection, Storage, Treatment, Use and Disposal of Waste Oil) Regulations of 2006 and the Local Government (Dumping and Waste Carriers) Regulations of 2003;
- control over the activities of private operators in the field of waste management.

The **Pollution Prevention and Control Division**, which ensures proper implementation of the Industrial Waste Audit regulations, operates within the Ministry of Environment (refer to section 2.2.6 for more detail).

2.1.2 Local Authorities (under the Ministry of Local Government)

Local authorities play a pivotal function in waste management. In fact, the Local Government Act of 2011 establishes that "A Municipal City Council, Municipal Town Council or District Council shall, subject to its financial capability and within the limits of its administrative area, be responsible [....]

...for the collection and conveyance of waste from households and public places to disposal sites or waste management facilities".

A Local Authority shall:

- "implement programmes and put in place mechanisms for waste minimisation, storage, collection and conveyance of waste to waste disposal sites or waste management facilities;
- ensure that waste is put in appropriate storage receptacles for collection;
- arrange for the regular collection of waste in its jurisdiction area and transport to disposal sites or waste management facilities, as appropriate."

Thus, adopting the most globally widespread approach to waste management, local authorities in Mauritius are responsible for the collection of waste.

It must be noted that local authorities are not involved in the collection of industrial waste.

Given the broad definition of waste in the current legislation, local authorities currently collect waste which can be identified as:

- Household waste,
- Commercial waste (such as from shops and restaurants),
- Business waste (such as from offices).

Moreover, the responsibilities of local authorities extend to the "removal of any type of waste that has been deposited on any premises or take other steps such as:

- where it considers that such waste should be removed to eliminate or reduce the consequences of the deposit of it and take action to prevent pollution of the environment or which may represent danger to human, animal or plant life; or
- where the owner of the premises in question is untraceable".

Local authorities may introduce regulations to provide for:

- "the levying of fees and charges, including different charges for
 - the removal of any type of waste;
 - the removal of waste from properties or part of properties used for residential, commercial or industrial purposes;
- the supply of storage receptacles for different categories of wastes;
- the removal of waste unlawfully deposited, clearing of bare lands and the recovery of expenses incurred."

2.1.3 Ministry of Industry, Commerce & Consumer Protection

According to current legislation, the Ministry of Industry, Commerce & Consumer Protection, has no direct responsibility in the management of industrial waste.

2.1.4 Ministry of Health and Quality of Life

The Ministry of Health is responsible for controlling health-related aspects of waste. The Public Health Act defines problems and empowers health inspectors to issue sanitary notices for offences relating to solid waste and wastewater not connected to the sewer networks.

The Ministry of Health is also a member of the Industrial Waste Audit Committee at the Ministry of Environment.

2.2 Legal Framework

The main legal acts defining the framework for waste management in Mauritius are the Environment Protection Act (EPA) of 2002, amended in 2008, and the Local Government Act (LGA) of 2011. Specific regulations made under EPA 2002 and LGA 2011.

2.2.1 Environment Protection Act 2002

Embracing the principles of sustainable development, the overall goal of EPA 2002 is "to provide for the protection and management of the environmental assets of Mauritius" and "more specifically, to provide for the legal framework and the mechanism to protect the natural environment, to plan for environmental management and to coordinate the inter-relations of environmental issues, and to ensure the proper implementation of governmental policies and enforcement provisions necessary for the protection of human health and the environment of Mauritius."

Under EPA, the Permanent Secretary shall make arrangements for:

- the collection and disposal of waste;
- the operation and management of disposal sites.

Part VI – National Environmental Standards cover waste and state that the Minister of Environment:

(42) "may, by regulations, declare what wastes are to be considered as hazardous wastes.

In determining what wastes shall be declared hazardous, the Minister [of Environment] shall have regard to such special circumstances as he considers appropriate, including quantity, location, and climatic conditions, relating to discharges.

The Minister shall prescribe standards for hazardous wastes to control pollution of the eenvironment and to promote public health and welfare.

The Minister may make regulations for:

- the control of the import, export, collection, movement, transit, transportation and disposal of hazardous wastes;
- the licensing of waste disposal sites, waste management systems and other facilities relating to the disposal of hazardous wastes in an environmentally sound manner."

The Minister shall specify standards for the collection, transportation, storage, processing, disposal and recycling of non-hazardous wastes.

The EPA requires waste management plants to have a preliminary environmental report (PER), containing a description of the proposed facility and provide all necessary information to identify and assess the impacts the plants are likely to have on the environment and on society, and the measures proposed to avoid, reduce and, where possible, remedy any significant impact on the environment. A PER approval is required for:

- Recycling plants, and
- Rendering plants.

An environmental impact assessment licence is required for:

- Incineration of municipal solid waste, quarantine waste, medical and clinical waste

- Landfill
- Municipal wastewater treatment plant
- Transfer stations for solid waste
- Used or waste oil treatment and disposal.

Fixed penalties are foreseen for the following offences:

discarding, placing, throwing away, leaving behind or causing any litter to be dropped or waste generated from any trade, business, industry, office or any service provider, in any:

- lake, reservoir, stream or watercourse or upon the bank of any of the same or beach or any part of sea; and
- canal, drain or public place.

The EPA also establishes that "an authorised officer may serve an **eyesore abatement notice** on the owner or occupier of any land, building or structure on which any eyesore [...] is detected". Among these eyesores there is the "**depositing or dumping** of household, commercial or trade refuse, vehicle wrecks, agricultural, building or excavation waste, animal carcasses or any other waste materials on any premises".

An enforcing agency shall:

- supervise the enforcement of national environmental standards and notices, orders and directives issued under an environmental law;
- verify compliance with environmental laws;
- conduct regular monitoring, sampling, test and analyses to ensure compliance with environmental laws; provide such assistance as may be required for reviewing an EIA and in case of a spill or an environmental emergency;
- carry out directions issued by the Minister.

An enforcing agency shall:

- have all the powers conferred on an authorized officer under sections 79, 80, 81,88 and 89, and delegate its powers in writing to any officer of the Ministry, authority, corporate body or Department, as the case may be;
- make available all facilities required for carrying out environmental monitoring, laboratory analyses and tests to other enforcing agencies and to the Department;
- keep a record of all inspections and compliance monitoring exercises as well as information and environmental data obtained from such monitoring;
- upon request, provide the Director of Environment with a copy of the record.

The EPA 2002 also establishes the scheduled industries under the Industrial Waste Assessment Regulations 2008 to perform an **industrial waste audit** which covers the inventory of waste generated in the industry and provides for the development and implementation of an environmental management plan.

2.2.2 Public Procurement Act

The Public Procurement Act defines the procurement procedures to be adopted, and standard bidding documents are available for scavenging services and works.

The conditions of contract are well detailed. Enforcement officers of the SWMD carry out regular inspections to ensure compliance with the scope or works. Any shortcomings noted are reported to the project officers who, in turn, apply the necessary penalties or liquidated damages for lack of performance. Meetings are held with the contractors to ensure that they take the necessary remedial measures.

2.2.3 Local Government Act (LGA) of 2011

This Act provides "the legislative framework for a democratic, efficient, effective, inclusive and accountable system of local government permitting local communities to manage autonomously, through elected local authorities, the economic and social well-being of their areas".

It defines the functions of the Ministry of Local Government and Outer Islands and the functions and services of the local authorities on waste management.

It establishes that

"no person shall deposit, or cause, or allow to be deposited, any household or commercial waste, litter, vehicle wreck, excavation or builder's rubble, household furniture, animal carcass or any other material whether liquid or solid, on any street, pavement, bare land, vacant premises, drain, canal, rivulet, river, stream, reservoir or any public place."

2.2.4 Ministry of Environment Environment Protection (Standards for Hazardous Waste) Regulations 2001 (Government Notice No. 157 of 2001)

The aim of the "Environment Protection (Standards for Hazardous Waste) Regulations 2001" is to control the export, collection, on-site treatment, transportation and disposal of hazardous waste (HW).

HW regulations postulate that the waste generator must minimize HW generation and ensure that HW is properly stored, treated on site or disposed of; HW must be safely stored and transported and containers must be labelled with all necessary information to identify their HW characteristics.

Every three months, HW generators must draw up an inventory of the HW generated and to notify the enforcing agency.

Storage of HW must receive prior approval by the enforcing agency.

An HW tracking system based on **consignment notes** is in place, which gives responsibility to all actors involved: the generator, the consignor, the carrier and operator of treatment or disposal plants.

HW can only be disposed of at a disposal site approved by the enforcing agency and after the necessary pre-treatment which may be imposed by the enforcing agency prior to disposal.

HW can only be exported upon written approval by the enforcing agency. Imports of HW are prohibited.

2.2.5 Ministry of Environment - Guidance Notes for the Implementation of Environment Protection (Standards for Hazardous Waste) Regulations 2001

These Guidance Notes elaborate the duties and obligations of the persons involved in hazardous waste management (generators, carriers, persons carrying out treatment or disposal, and government officials) under the Hazardous Waste Regulations 2001.

2.2.6 Ministry of Environment – Environment Protection (Industrial Waste Audit) Regulations 2008 (Government Notice No. 255 of 2008)

Section 48 of the Environment Protection Act 2002 provides for pollution control by means of an Industrial Waste Audit. With a view to promoting a clean and green environment, the then-Ministry of Environment and NDU promulgated the Environment Protection (Industrial Waste Audit) Regulations 2008 (GN No. 255 of 2008), which came into force on 01 April 2009.

The objectives of the Environment Protection (Industrial Waste Audit) Regulations 2008 are to:

- prompt industries to adopt a proactive attitude rather than the traditional end-of-pipe approach;
- develop a sound understanding of all sources of waste streams in an industry;
- optimize use of resources;
- facilitate elimination of waste and associated disposal problems;
- develop a waste management system and hence comply with discharge/emission regulations;
- develop a culture of industrial environmental compliance through an Environmental Management Plan (EMP), which:
 - · includes adoption of clean technology and waste minimization benefits;
 - · leads to significant savings in the medium to long term; and
- induce industries to adopt international environmental standards such as ISO 14001.

The obligations under the Industrial Waste Audit Regulations 2008 are as follows:

- According to these Regulations, existing industrial activities (prior to the industrial waste assessment regulations entering into force) listed in the First Schedule of the Regulations had to fill in an industrial waste audit form and submit it to the Director of Environment within a 3-month period (from the date of the Regulations' coming into force). The industrial waste audit form inquires about general information on the given activity and specific information relating to the various environmental aspects of the activity;
- Section 3 of the Regulations requires new industries to submit an industrial waste audit form no later than 12 months from the date of commencement of the activity;
- Based on information included in the industrial waste audit form and taking account
 of the nature, significance and impact of the waste generated on the environment,
 the industries/activities may be further required to:
 - Submit an industrial waste audit report within a period of 6 months;
 - Develop an Environmental Management Plan (EMP) and submit it within a period of 9 months; and
 - · Implement the EMP following its approval by the Department of Environment.

- An industrial waste audit report contains, *inter alia*, information on the features of the industrial site, a description of inputs and outputs of the processes, a description of all process discharges, flow diagrams and the operational performance of the industry;
- The EMP contains, *inter alia*, statements by top management on their organizations' environmental policy and commitment, a description of the objectives and targets, the structure put in place to implement it and a description of how the organization addresses environmental issues such as air pollution, water pollution, solid waste (hazardous and non-hazardous), noise, as well as the record-keeping system put in place; and
- Failure to comply with the Regulations shall constitute an offence and the offender shall, on conviction, be liable to a fine not exceeding MUR 50,000.

Section 7 of the **Industrial Waste Audit Regulations** provides for an **Industrial Waste Audit Committee** to be set up to ensure proper enforcement and implementation of the said Regulations.

The role of the Committee consists of:

- Developing criteria or guidelines for the evaluation of the industrial waste audit form and to decide whether an industrial waste audit report is required;
- Making recommendations to the Director of Environment for the approval of the EMP;
- Establishing a monitoring programme and developing reporting formats to ensure compliance with the Regulations;
- Ensuring proper implementation of measures mentioned within an EMP;
- Preparing and submitting annual progress reports to the Director of Environment;
 and
- Determining appropriate enforcement measures in case of non-compliance with the Regulations.

The Committee is comprised of representatives from the following organizations:

- Ministry of Environment, Sustainable Development, Disaster, and Beach Management;
- Ministry of Local Government & Outer Islands;
- Ministry of Health and Quality of Life;
- Ministry of Housing and Lands;
- Ministry of Energy and Public Utilities (Wastewater Management Authority);
- Ministry of Energy and Public Utilities (Water Resources Unit);
- Police de l'Environnement and other members co-opted as and when required.

2.2.7 Local Government (Registration of Scavenging Contractors) Regulations 2004

These Regulations define the conditions for registration of scavenging contractors (defined as persons who offer services to collect and transport waste).

2.2.8 Local Government (Registration of Recycler and Exporter) Regulation 2013

These Regulations are particularly relevant for the industrial waste assessment project because they define conditions for the safe operation of a recycling facility.

They also establish that "no person shall:

- dismantle waste;
- recycle waste;
- export waste,

unless he/she is registered in accordance with these Regulations with the Ministry of Local Government.

Every year, the amount of different types of waste received, recycled, dismantled, delivered off-site or exported for recycling must be reported by filling out the provided forms and submitting them to the Ministry of Local Government. The categories of waste included are:

- Carton
- Construction and demolition waste
- Electrical and electronic-waste (e-waste)
- Fluorescent lamps
- Glass
- Green waste
- Municipal waste (mixed waste)
- Paper
- Photographic and printing waste
- Plastic
- Textile waste
- Timber/wood
- Used batteries
- Used tyres
- Waste oil.

2.2.9 Local Government (Dumping and Waste Carriers) Regulations 2003

These Regulations establish the conditions for issuing a waste carrier licence and for transport that is safe in terms of public health and the environment. Moreover, any person carrying waste in a waste carrier shall have written authorization from the Ministry to use a transfer station or waste disposal site or any other site approved by the Minister for that purpose.

These Regulations establish that "no person shall:

- deposit, cause or allow waste to be deposited at a place other than a transfer station or a waste disposal site or any other site approved for that purpose;
- throw, drop or otherwise deposit or cause any littering in any street, road, drain, river or other public place other than in a space or bin specially provided for that purpose".

2.2.10 Wastewater (Standards for Discharge of Industrial Effluent into a Wastewater System) Regulations 2004

These Regulations are relevant for the industrial waste assessment project because they establish that "no person shall discharge or cause to discharge industrial effluent into a wastewater system unless he holds a licence with a three-year period of validity, issued under these regulations". Upon obtaining a licence, the person responsible will have to:

- take a composite sample of industrial effluent at intervals specified in the Second Schedule;
- analyse the composite sample of industrial effluent for the purpose of determining the level of pollutant as specified in these Regulations; and
- submit a monthly report of the result of the analysis to the Authority.

Several industries covered by the industrial waste assessment project produce effluent and are thus subject to the specifications defined by these Regulations.

The Regulations also require a pre-treatment system to be installed, approved by the Authority, to ensure that any discharge of industrial effluent is in compliance with the permissible limit of pollutant as specified.

The relevant substance in each industry and the permissible limits of pollutants to be discharged as industrial effluent are provided in these Regulations, together with the penalties associated with each pollutant.

Moreover, the industry shall notify the authorities of any accidents or spills resulting from an increase in the concentration or load of pollutants contained in the industrial effluent and take immediate corrective action to reduce the level of pollutants to comply with the permissible limits.

To ensure good quality of control, the authorities may access the industrial premises any time for the purpose of inspecting and maintaining the public wastewater network, inspecting and verifying any meter and sampling device used, and collecting samples for the analysis of industrial effluent discharged.

2.2.11 Environment Protection (Effluent Discharge Permit) Regulations 2003, amended in 2004

These Regulations establish that no person shall discharge or cause to be discharged any effluent from any of the main industries and production plants into a watercourse, waterbody or onto any land, unless it has an Effluent Discharge Permit from the appropriate enforcing agency upon payment of a fee specific for each industry. This permission is never granted for watercourses or waterbodies in which water is abstracted for domestic purposes.

Effluent is defined as "water sullied or contaminated by any matter, in solution or suspension and derived from the use of the water in connection with domestic, industrial or other activities".

The application for a discharge permit must be accompanied by a contingency plan specifying which measures the applicant will take in case of a breakdown or failure in the treatment works or processes. The permit specifies the maximum volume of effluent that may be discharged daily; the maximum rate at which any effluent may be discharged at any time; the method of sampling and location of effluent sampling points; and the frequency at which such analysis is to be conducted. The list of parameters is industry-specific and effluent analysis results shall be forwarded to the enforcing agency on a monthly basis.

2.2.12 Consumer Protection (Scrap Metal) (Amendment) Regulations 2016

The Consumer Protection (Scrap Metal) (Amendment) Regulations 2016 have recently been amended. A licence to carry on the business as a scrap metal exporter expired on 30 June 2016.

2.2.13 Further regulations

The Environment Protection (Collection, Storage, Treatment, Use and Disposal of Waste Oil) Regulations 2006 define the conditions for safe separation, storage, transport, treatment and disposal of waste oil (which includes engine and gear oil; lubricating oil; bilge oil; brake oil; mineral insulating and heat transmission oil; non-chlorinated insulating and heat transmission oil; and cooking oil, but does not include waste thermal oil and waste oil containing polychlorinated biphenyls or polychlorinated terphenyls in excess of 50 parts per million). These Regulations also define the conditions for obtaining a licence for the treatment of waste oil.

Industries that are connected to the sewer network are regulated under the Wastewater Regulations; for those not connected to the sewer network, the Environmental Standards apply through the Effluent Discharge Permit Regulations.

The Wastewater (Registration of Wastewater Carriers and Disposal of Wastewater) Regulations 2006 define the conditions for the transport of wastewater by carriers registered with the enforcing authority.

2.3 National Energy Strategies

Integration with the national energy policy is relevant for solid waste management and industrial symbiosis because it can create the appropriate framework to integrate the recovery of energy with the recovery of materials from waste.

The Long Term Energy Strategy (LTES) covering the period 2009-2025 is currently being reviewed under the supervision of the Ministry of Energy and Public Utilities. Discussions with major stakeholders are ongoing and the new LTES will cover the period 2016-2030.

This document will include a renewable energy action plan and master plan to achieve the targeted 35 per cent of electricity generation mix from renewable energy sources by 2025. This target will remain in place until 2030.

Bagasse, waste from the sugar cane industry (an industry not covered by this report), is currently being used for the generation of electricity. It contributes approximately 18 per cent of total production in Mauritius.

Studies are also being carried out on the use of other types of waste from wood and other agricultural products to complement bagasse.

2.4 Waste Management Strategy 2011-2015

Through concerted institutional efforts—including the local authorities, the waste management industry and the community—significant advancements in the implementation of the first national solid waste management plan of 1994 have already been achieved, including:

- Closure of open dumps
- Construction of the sanitary landfill at Mare Chicose
- Construction of additional transfer stations and upgrading of existing ones
- Increase in collection coverage and frequency
- Disposal of specific types of solid hazardous waste in specially designed cells
- Public awareness.

The document "Solid Waste Management Strategy 2011-2015" prepared by the Solid Waste Management Division of the Ministry of Local Government and Outer Islands was released in September 2011.

The long-term vision described in the WMS is particularly relevant for the industrial waste assessment project, because it states that "the majority of waste being generated would either be reintroduced into the economic cycle, especially by recycling, or returned into the environment in a useful (e.g. composting) or harmless form, thereby substantially decreasing quantities that have to be disposed."

"The aim for 2015 is to recycle 40 per cent and dispose a maximum of 60 per cent of waste being generated."

The strategy did not distinguish between municipal, commercial and industrial waste and the overall estimate was that "if waste continues to grow at the present rate, the total amount of waste requiring management and disposal would be around 472,500 tonnes by the year 2015".

The WMS 2011-2015 identifies the critical elements of the present solid waste management as:

- Inefficiencies in waste collection
- Waste reduction, reuse and recycling
- Capacity at the institutional level
- Enforcement
- Lack of a database on solid waste
- Hazardous waste disposal facility
- Information/education and awareness
- Financing and cost recovery.

On the basis of these critical elements, the strategic areas and the actions required were identified as:

- **1.** Improvements in waste collection:
 - Assessing requirements for additional waste collection lorries, storage receptacles and labour force; this analysis was already performed by the Solid Waste Management Division and it is going to be used as a basis for the upcoming WM Strategy.
 - Comparison of public and private waste collection costs: this analysis was performed and is currently under revision.
 - Setting up of an appropriate accounting and financial management system for waste collection
- **2.** Increased resource recovery:
 - Segregation schemes at local authority level
 - Tender for redesigning transfer stations into Material Recovery Facilities (MRF), the operation of MRFs and the transfer of non-recyclables at la Chaumiere, La Brasserie and La Laura
 - Launching of request for proposal for the construction of two composting plants
 - On-site composting by local authorities
 - Distribution of home composters by local authorities
 - Introduction of a waste disposal fee at transfer stations and landfill for industrial and commercial operators
 - Ban on disposal of waste that can be valorised
 - Registration of recyclers.
- 3. Provision of adequate disposal infrastructure for the short to medium term and selection of appropriate treatment technologies for the long term
 - Construction of additional cells at Mare Chicose (extension)
 - Feasibility study to analyse various alternative technologies to cater for the long term; the following will be explored: anaerobic digestion and thermo-chemical processes, such as gasification and pyrolysis.
- **4.** Wider community involvement
 - Encourage consumers to purchase products with a longer duration and products made from recycled materials
 - New ways of purchasing
 - Avoid and reduce waste at government level and improve markets
 - Development of local Annual Action Plans
 - Publication of pamphlets on proper waste handling

- Audio-visual programmes on solid waste
- Deployment of resource persons for delivery of talks
- Inclusion of the topic of solid waste management in primary and secondary school curricula
- Waste characterization study
- Best local authority award
- Competitions at local authority level
- Workshops
- Waste statistics

5. Improvement of hazardous waste management

- Investigating the feasibility of on-site recycling at selected hazardous waste generators
- Exportation of hazardous waste
- Enforcement
- Segregation of household hazardous waste
- Extended Producer Responsibility study
- Construction of storage facility for hazardous waste.

The WMS 2011-2015 also advocates institutional strengthening claiming that "successful implementation of this Strategy will depend crucially on there being in place a fully equipped technical Solid Waste Management Division", which will require strong technical expertise to ensure implementation of the strategic plan and proper harmonization and coordination with the local authorities.

This requires an appropriate capacity and organizational structure. The functions of the SWMD with regard to the plan to implement the WMS 2011-2015 were listed as follows:

- Administrate the implementation of SWM projects of the strategic plan in order to ensure satisfactory performance in all stages of execution;
- Promotion of national awareness about solid waste management through community participation activities and stakeholder consultation;
- Improvement and strengthening of solid waste service delivery at local authority level;
- Enforcement of legislation;
- Development of a National Solid Waste Information System to support the decision making process of policies, regulations and projects;
- Promote positive behaviours on the part of citizens towards reducing waste, recycling and reduction of littering.

2.5 Revision of Waste Management Strategy

The Solid Waste Management Strategy 2011-2015 is being updated in line with the government's aim to focus on waste reduction, recycling and recovery.

The new policy being defined aims at implementing measures for waste prevention, reduction, source segregatation, fiscal and other incentives, information and sensitization campaigns; the WM Strategy will include an analysis of the relevance of building new WM infrastructures, including technologies such as composting and material recovery facilities (MRF). The overall goal is to reduce dependence on landfill disposal to move towards resource conservation and recovery of materials from waste.

The WM Strategy under development is also considering the relevance of job creation in green economy sectors, and investment in green industries will be promoted.

2.6 Extended Producer Responsibility

The National Environmental Policy 2007 established that the government will:

"provide a legal framework for establishing a recycling-based society to promote waste recycling measures. Centred on this legislation, individual regulations will be established to include the following: effective utilization of resources, container and packaging, **Extended producer responsibility**, construction material recycling, food recycling, green procurement, etc.

At present, legislation to introduce the extended producer responsibility approach for e-waste is under elaboration at the Ministry of Environment.

2.7 Basel Convention

Mauritius is a signatory to the Basel Convention, which regulates the import and export of hazardous waste.

In accordance with the Basel Convention, the Mauritian legislation in the Local Government (Registration of Recycler and Exporter) Regulations 2013 requires registration of waste exporters and stipulates that the export of waste can only be carried out by registered persons.

Every registered exporter "shall, every year, submit a report to the Permanent Secretary, [by a provided form], on the total amount:

- of waste received for exportation under these regulations by reference to each of the categories [for which the exporter is registered];
- and types of waste delivered to another facility for recycling under these regulations by reference to each of the categories [for which the exporter is registered];
- of waste exported for recycling under these regulations by reference to each of the categories [for which the exporter is registered]; and
- types of residuals for ultimate disposal".

2.8 Minamata Convention on Mercury

Mauritius is a signatory to the 'Minamata Convention on Mercury' and ratification is expected in 2017.

According to the Convention, CFL lamps that exceed 5 mg per lamp will have to be phased out by 2020.

Preliminary findings indicate that most CFL lamps used in Mauritius contain less than 5 mg of mercury; a further detailed inventory is currently being conducted.

2.9 Existing Initiatives for Material Efficiency

The PAGE industrial waste assessment is providing baseline data for the implementation, since January 2016, of the Industrial Symbiosis Project by Solid Waste Management Division (SWMD). The project, which started in January 2016, is funded by the European Union under the SWITCH Africa Green Programme led by UN Environment in collaboration with UNDP and UNOPS and will be completed by June 2018.

3. Industrial and Municipal Waste Management (review of status quo)

3.1 Industrial Structure

Since its independence in 1968, Mauritius' economy has developed from a low-income, agriculture-dependent one to a middle-income diversified economy with growing industrial, financial and tourism industries. Between the 1980s to 2000, annual economic growth averaged 6 per cent. Since then, economic growth has remained in the range of 5 per cent to 3.5 per cent, improving the general economic welfare.

Mauritius now ranks as an upper middle-income country and is characterized by socio-economic stability, which has been ensured through prudent fiscal policies and dynamic trade and investment policies. This is a remarkable feat in the region as Mauritius is only endowed with resources such as fisheries and forests. Moreover, Mauritius has successfully met the Millennium Development Goals (MDGs), including those related to the environment.

Mauritius is dependent on imported fossil fuel for its energy needs and is therefore exposed to global fuel price shocks. Also, as a small-island developing state, Mauritius is vulnerable to the impacts of climate change, including rising sea levels and flooding².

Strong growth driven by economic diversification has led to an increase in per capita income from USD 200 in 1968 to USD 12,128 in 2015. Moving to an industrial and a service-oriented economy, the contribution of agriculture to GDP has shrunk from 23.1 per cent in 1968 to 3.5 per cent in 2015. Tourism, financial services and ICT sectors constitute the main drivers of the service sector³. The following table summarizes the main economic trends in GDP per sector over the last four decades.

Table 1: Industrial distribution of GDP, 2010-2016, Mauritius

Industry	2010	2011	2012	2013	2014	2015	2016
Agriculture, forestry, fishing	4.1	4.2	4.2	3.8	3.7	3.5	3.4
Manufacturing	16.0	15.7	15.5	15.8	15.4	14.8	14.4
Construction	6.8	6.5	6.2	5.5	4.8	4.4	4.2
Wholesale and retail, restaurants and hotels	18.1	18.4	18.7	18.0	18.3	18.6	18.5
Transport, storage and communication	11.0	10.9	10.6	10.4	10.4	10.5	10.4
Financing, insurance, real estate & business services	17.7	17.6	17.6	17.5	17.6	17.7	17.7
Others*	26.3	26.7	27.2	29.0	29.8	30.5	31.4
Total	100	100	100	100	100	100	100

^{*} Others include: mining and quarrying, electricity, gas and water, producers of government services and community, social and personal services

Source: National Accounts, Mauritius (2010)

² UN Environment, 2014, "Green Economy Fiscal Policy Scoping Study – Mauritius".

³ University of Mauritius, 2015. "Green economy assessment Mauritius".

What is of relevance to the industrial waste assessment project is that over the years, manufacturing has played an increasingly important role in the structural transformation of the economy. In Mauritius, the manufacturing sector amounted to 16.7 per cent of GDP in 2012⁴ and 16 per cent in 2014⁵.

Based on data from the UNIDO INDSTAT database, Table 2 shows the relevant growth of the food, beverages and tobacco industry, as well as the changes in specific production industries, e.g. the growth of machinery and equipment and the diminishing of electrical machinery and apparatus and wood products.

Table 2: Cumulative annual growth rate (2000-2012) for Mauritius' manufacturing industries

ISIC	ISIC Description	Value Added	Output	Establishments	Employees
15-16	Food and beverages & tobacco products	14%	11%	0%	1%
17	Textiles	2%	0%	-5%	-6%
18	Wearing apparel, fur	1%	0%	-7%	-6%
19	Leather, leather products and footwear	1%	2%	-4%	-5%
20	Wood products (excl. furniture)	-11%	-12%	-1%	0%
21	Paper and paper products	4%	6%	-2%	-2%
22	Printing and publishing	8%	7%	-1%	-2%
23-24	Coke, refined petroleum products, nuclear fuel & chemicals and chemical products	6%	7%	0%	1%
25	Rubber and plastics products	0%	2%	-7%	-7%
26	Non-metallic mineral products	-5%	-5%	1%	0%
27	Basic metals	-2%	3%	-3%	1%
28	Fabricated metal products	6%	5%	3%	1%
29	Machinery and equipment n.e.c.	13%	14%	-2%	-1%
30	Office, accounting and computing machinery	0%	-1%	1%	0%
31	Electrical machinery and apparatus	-7%	-3%	-7%	-6%
33	Medical, precision and optical instruments	5%	5%	-4%	-3%
34	Motor vehicles, trailers, semi-trailers	8%	14%	-3%	3%
36	Furniture; manufacturing n.e.c.	5%	7%	-2%	-2%
37	Recycling	-1%	-1%	NA	NA

Source: Own calculation based on UNIDO INDSTAT database

In recent years, manufacturing value added has increased, but overall growth has been slowing. The growth rate of the manufacturing sector averaged 2.1 per cent from 2008 to 2012 compared to 6 per cent during the 1990s.

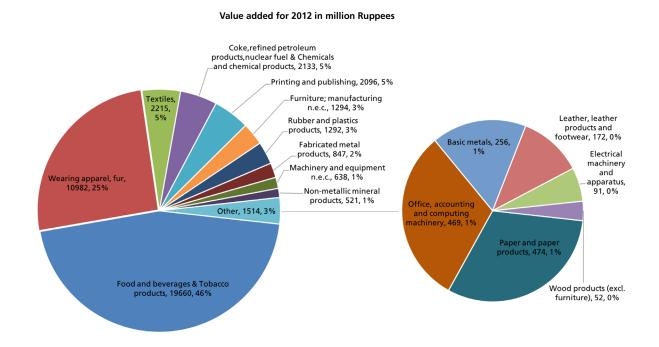
⁴ Ministry of Health, SAICM, UN Environment, UNDP, 2014. National Chemical profile of the Republic of Mauritius.

⁵ The Central Bank of Mauritius Annual Report 2014-2015.

Textiles and apparel contributed nearly30 per cent of manufacturing GDP, while the food and beverages industry accounted for 32 per cent⁶ (amounting to 46 per cent if tobacco is also included). Fish and fish preparation are an increasingly important part of this industry, accounting for 25 per cent of exports. Figure 1 presents the contribution of the different manufacturing industries to the overall value added for 2012.

These overall characteristics were considered relevant for the industrial waste assessment project and were given full consideration in the analysis of industrial waste generation and in formulating recommendations in terms of both reducing the environmental impact of industrial waste management and increasing the contribution to energy security by considering an array of energy from waste possibilities.

Figure 1: Value added distribution across Mauritian manufacturing industries



Source: Own calculation based on UNIDO INDSTAT database

The population of Mauritius is approximately 1.29 million, and is growing at an estimated rate of 0.5 per cent per year. The country will be facing an ageing population in coming years⁷.

Total employment in 2010 was estimated at 558,1008. The employment characteristics have also changed, with agricultural employment falling from 27 per cent in the mid-1970s to 8 per cent in 20129. Aggregate employment in the manufacturing sector was 73,414 units in 2014 (data from the Digest of Industrial Statistics 2014 – June 2015), with textiles and wearing apparel accounting for 43,176 employees and food and beverages for 14,103 employees. A breakdown of manufacturing employment is depicted in Figure 2.

⁶ Statistics Mauritius 2014.

⁷ Mauritius Ministry of Environment and Sustainable Development, 2013.

⁸ ILO, 2013. "Green Jobs in Mauritius. Experiences from a Small Island Developing State. Synthesis Report".

⁹ University of Mauritius, 2015. "Green economy assessment Mauritius".

Figure 2: Employment distribution across the Mauritian manufacturing industries

Distribution of employees in the manufacturing sector in 2013

2% 2% 3% Wearing Apparel, Fur Textiles 19% ■Printing and Publishing Others Food and beverages & 52% Tobacco products Fabricated metal products 13% Computer Electronics Chemical 7% 2%

Source: Ministry of Finance and Economic Development, 2015. "Digest of industrial Statistics 2014"

Mauritian enterprises value the principles of sustainability. According to a survey conducted by the International Labour Organization (ILO) in 2012, Mauritian enterprises are aware of the need to improve the sustainability of their production processes, including the importance of sustainable practices such as energy saving, more efficient use of materials, reduction of wastewater and adoption of pollution control and cleaner production methods.

In 2010-2011, green and decent jobs in Mauritius stood at around 35,000, representing 6.3 per cent of total employment. Around 14 per cent of employment in the primary sector (non-sugar agriculture, sugar agriculture, forestry and fishing) can be considered green. In the secondary sector and notably the textile industry, only around 5 per cent of employment were green. Some textile companies have been greening their production processes with, for example, solar water heating systems, grey water use, recycling and natural air cooling practices. Such investments have created job opportunities and can reduce energy use by up to 30 per cent. Similar technologies have been introduced in the hotel industry where roughly 3 per cent of the jobs were found in highly energy and water efficient tourist resorts¹⁰.

3.2 Mauritius' waste management in the regional and global context

Waste from which value can be recovered has been exported in the last decades. Table 3 provides details on exports of cotton and yarn waste and fish/shellfish waste, expressed as USD and kg.

10

FROM ILO green jobs opportunity, 2014

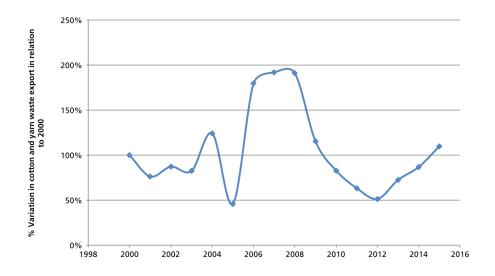
Table 3: Mauritian export values in USD and quantities in kg

	Mauritian export values in USD		Mauritian exports quantity in kg			
	Cotton waste n.e.c.	Cotton yarn waste	Fish/shellfish waste	Cotton waste n.e.c.	Cotton yarn waste	Fish/shellfish waste
2000	937479	49853		2950044	67128	
2001	692973	19815		2277748	27475	
2002	923978	27238		2574044	59798	
2003	958286	37065		2343673	150214	
2004	1921008	4671	20757	3723676	29771	15797
2005	1012214	15912	0	1362240	24740	0
2006	3042083	10786	636178	5393831	29001	591246
2007	3248289	186748	1286377	5378397	416133	952338
2008	4504422	291383	1796695	5380759	383259	0
2009	1590401	205159	3064686	3162377	320701	2429028
2010	1212801	177867	0	2210646	292213	0
2011	1264431	96575	0	1774280	137384	0
2012	948374	173612	98	1366540	188825	602
2013	1752947	87800	0	2056942	134234	0
2014	2170362	110172	198	2381179	246427	112
2015	2689881		0	3321517		0

Source: COMTRADE database

It is well known that both the generation and trade of waste are directly correlated with a country's GDP. An analysis of the trend of the amounts of cotton and yarn waste exported in tonnes is presented in Figure 3 and clearly shows that the trend can be coupled to Mauritius' and global economic trends: the values were relatively stable up to 2004, followed by a significant increase and then a clear decrease beginning in 2008; the recovery of textile exports started in 2012.

Figure 3: Variation in cotton and yarn waste export in relation to 2000



Source: Own calculation based on COMTRADE database

Data on the export of recyclable waste are available from registered recyclers who must provide data on the amounts and types of waste exported; the possibility of establishing a database on industrial waste would facilitate an analysis of those data.

In Mauritius, the import of hazardous waste is prohibited.

3.3 Analysis of Waste Streams Management

Even if industrial waste is generally not collected by local authorities, but is carted away under the responsibility of each firm, the management of such waste overlaps with the management of municipal waste. According to the 2014 annual report on waste disposed at the Mare Chicose landfill (provided by the operating company Sotravic), industrial waste constitutes less than 3 per cent of the total amount.

It was observed that for similar waste groups, such as paper, plastics, metal scraps, e-waste, recyclers operate in both supply chains: they collect from industrial premises and from some municipal waste streams.

Given that, excluding hazardous waste, all other types of waste become part of the same waste management system, an analysis of municipal waste management appeared relevant and it was undertaken as part of the industrial waste assessment in Mauritius project.

3.3.1 Definition of waste and waste management

The EPA defines

waste as solid waste other than hazardous waste, clinical waste and pharmaceutical waste

and

hazardous waste as "waste, natural or artificial, whether in solid or liquid form, or in the form of gas or vapour, declared as hazardous waste under section 42" regulations and includes clinical waste.

A first observation is related to the definition of municipal solid waste issued by the Ministry of Environment:

municipal solid waste comprises waste from households, commercial centres and industries*.

*http://environment.govmu.org/English/Pages/swmd/SWMD-Solid-Waste-In-Mauritius.aspx

This definition differs from those given in other normative contexts, such as, for instance, in the European Union Directive, because it includes industrial waste in municipal solid waste.

The implications for the industrial waste assessment in Mauritius project deriving from these definitions are relevant and will be thoroughly analysed in the following sections.

In the Local Government Act 2011:

waste includes any solid matter, other than hazardous waste, which is discarded, rejected, abandoned, unwanted or surplus matter, including any such matter intended for:

- recycling, reprocessing, recovery or purification by a segregated operation from that which produced the matter;
- · sale; or
- · export.

Waste is also defined in the Local Government (Dumping and Waste Carriers) Regulations 2003:

waste includes anything which is discarded or otherwise dealt with as if it were waste and includes any substance or article that requires to be disposed of as being broken, dilapidated, contaminated or otherwise spoiled other than hazardous waste.

In the Environment Protection (Industrial Waste Audit) Regulations 2008:

waste includes:

- any matter, weather solid, liquid, gaseous or radioactive, which is discharged, emitted or deposited in the environment;
- noise and vibration;
- any discarded, rejected abandons, unwanted or surplus matter, including any such matter intended for:
 - recycling, reprocessing, recovery or purification by a segregated operation from that which produced the matter;
 - · sale and export.

The definition of hazardous waste is further specified in the Environment Protection (Standards for Hazardous Wastes) Regulations 2001 which defines:

hazardous waste – with respect to its origin or composition – as any waste

- specified in the third column of the First Schedule in respect of the corresponding waste stream specified in the second column of that Schedule; or
- having as constituents one of the substances specified in the Second Schedule, and displaying any of the hazardous properties specified in the Third Schedule.

The Local Government Act 2011 defines that:

disposal, in relation to waste, includes its sorting, carriage, transportation, treatment, storage, tipping above or underground, incineration and the transformation operations necessary for its recovery, re-use or recycling (definition given in the EPA.

and

disposal site means a disposal site designated under section 60(2) of the LG Act 2011 and includes a landfill or other final disposal site

and

waste management facility:

- means any site which is used for the transfer, treatment or disposal of waste; and
- includes a landfill, transfer station, composting plant, recycling facility or any other facility designated by the Minister under section 60(2).

The definition of disposal includes all phases and operations of waste management, without distinction, such as their technical feasibility, cost or environmental impact.

The Local Government Registration of Recycler and Exporter Regulations 2013 segregated recycling from disposal and define:

recycling as any recovery operation by which waste is reprocessed into products, materials or substances, whether for the original or other purposes.

3.3.2 Types of industrial waste and current management

On the basis of the data and information collected by applying the methodology adopted in this industrial waste assessment project, the industrial waste generated at the industrial premises can be classified into the following types:

- waste relevant for the industrial waste assessment project because they can undergo material or/and energy recovery within the framework of industrial symbiosis;
- waste similar to municipal waste, which is collected by the local authorities, enter the municipal waste stream and are thus disposed at the Mare Chicose landfill;
- industrial waste (such as plastic bags containing residuals) which are not similar to municipal waste but that are treated as general waste and, after collection, enter the municipal waste stream and are disposed at the Mare Chicose landfill;
- industrial waste which has already been inserted into the recovery supply chain because they are collected by registered recyclers, such as:
 - · paper and cardboard
 - · plastic films and bags
 - · wooden pallets
 - · waste oil;
- waste collected by informal recyclers, such as plastic bags, drums and carton boxes;

- hazardous waste stored in dedicated areas which will be conferred to the Interim Hazardous Waste Storage Facility, when operational;
- hazardous waste exported: export requires approval of an enforcing agency (e.g. sludge from chemical recycling of solvents in the chemical industry);
- hazardous electrical and electronic waste currently being stored: in general, electronic waste will not be received at the Interim Hazardous Waste Storage Facility. However, some e-waste, such as compact fluorescent lamps, may be received against payment.

The analysis of waste management in the firms of the selected industries confirms that even when collection is performed by different agents, industrial waste management merges with municipal solid waste management in several operations as a consequence of the fact that it is not legally provided for otherwise. These operations can be summarized as:

- types of waste that could be included in an industrial symbiosis programme but are not yet being recovered by the firms (e.g. textile or industrial organic residues are not collected separately) and end up in the general waste stream, i.e. they are landfilled;
- waste which is similar to municipal solid waste (same characteristics with respect
 to treatment and recovery, such as carton boxes used for industrial storage) and
 industrial waste with different characteristics and compositions can be deposited in
 the same collection truck and brought to the landfill;
- the informal sector collects and reuses industrial waste (such as plastic drums or plastic bags that could potentially contain residues of industrial chemicals), which at the end of their use enter the municipal waste stream.

Thus, several types of industrial waste, even if they are being collected and transported at the firms' cost, are managed in the same publicly run waste facilities. This element of the WM organization made it difficult for the industrial waste assessment project to segregated and estimate the cost of industrial waste disposal, since both municipal and industrial waste are managed in the same flows. The economic weight of industrial waste disposal on the public budget could therefore not be estimated.

The fact that the managements of municipal and industrial streams of *residual waste*¹¹ are not separated makes it relevant for this report to deal with the issues related to the overall municipal solid waste management strategy and to describe the facilities used for municipal waste management.

3.3.3 Total amount of solid waste generated

In 2012, the total amount of waste generated and managed in Mauritius was reported as 430,000 tonnes. The graph shows the linear projection for waste generation in a BaU scenario: it was estimated that if waste had continued to grow at the same rate (2 per cent), the total amount of waste to be managed by 2015 would reach 460,000 tonnes¹².

The total amount of waste generated in Mauritius in 2015 was actually 480,000 tonnes, of which 450,000 (94 per cent) were disposed at the Mare Chicose landfill and 30,000 tonnes (6 per cent) were treated in the composting plant.

Figure 4 compares the projected and actual total amount of waste generated in Mauritius.

- 11 Residual waste is the amount of waste that remains following reuse, domestic composting and segregated collection of recyclables.
- P. Kowlesser "Solid Waste Management in Mauritius", 10 September 2012. All data obtained from the Annual Report provided by Sotravic, the company operating the landfill site.

490,000 480,000 470,000 Tonnes of waste 460,000 Projected based on a Business as Usual scenario Actual 450,000 440,000 430,000 420,000 2012 2013 2014 2015

Figure 4: Total amount of waste generated in Mauritius

Source: Presentation by P. Kowlesser "Solid Waste Management in Mauritius", 10 September 2012

3.3.4 Composition of solid waste

Obtaining data on the composition of waste is quite challenging for the majority of countries, independently of national income. Several campaigns have been run in Mauritius, and the graph summarizes the composition of municipal waste (percentage of the main waste fractions)¹³.

The largest fraction is organic waste, i.e. food and garden waste. Plastic is the second largest fraction. Figure 5 presents a breakdown of municipal waste composition.

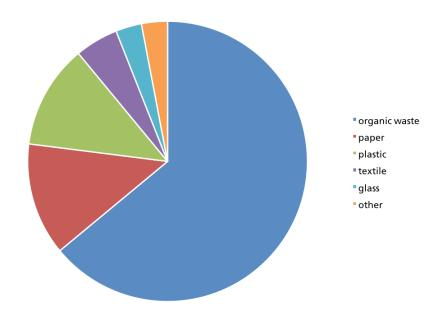


Figure 5: Municipal waste composition in Mauritius

Source: http://environment.govmu.org/English/Pages/swmd/SWMD-Solid-Waste-In-Mauritius.aspx

13 Data from http://environment.govmu.org/English/Pages/swmd/SWMD-Solid-Waste-In-Mauritius.aspx

3.3.5 Source segregation

According to Mauritian legislation, waste segregatation is not required for industrial waste. In fact, segregatation is also not required for solid municipal waste and is therefore not carried out. In the case of municipal waste, cost has been indicated in policy documents as the main reason for not setting up segregated collection schemes which, according to international benchmarking practices, are considered fundamental for obtaining waste in the quality required for efficient materials recovery.

The firms participating in the industrial waste assessment carry out segregatation of waste types for which further use has already been identified: these types could be reused for material recycling or energy production, such as textile discards, plastics discard and waste mineral oils. However, other types of waste deriving from industrial activities are not collected separately and waste such as paper boxes, plastic bags (even those potentially containing chemical residues) and plastic films might be mixed with other waste originating on the premises, such as food waste from the canteen, not recyclable paper or sweeping dust, and are ultimately disposed in the landfill.

The disposal of wastewater sludge is relevant for several of the firms included in this study, but mainly those not connected to the sewer network. There is no detailed regulation on sludge quality, the only established standard for sludge disposal in Mauritius is that the water content must be <70 per cent when it is disposed in the landfill.

The industrial waste assessment found that industrial sludge is dried and either disposed through the municipal waste collection service or deposited on small plots of private land available on the premises.

3.3.6 Storage

There is no provision for industrial waste storage, only for hazardous waste storage (under the Environment Protection - Standards for Hazardous Waste Regulations 2001). Due to the lack of recycling possibilities and the constraints on export transport (e.g. a full container is required for export), a few types of industrial hazardous waste, such as electronic waste (mainly light tubes) and contaminated containers (e.g. toner plastic tubes) are stored in the firms' in dedicated areas.

The Ministry of Environment is in the process of constructing an Interim Hazardous Waste Storage Facility at La Chaumière, which is expected to be operational by October 2016. Hazardous waste will be received, sorted, packaged, labelled, stored and prepared for subsequent authorized export for treatment. Firms will be able to deposit their hazardous waste against payment. The fees will be determined when the facility becomes operational. E-waste will not be included among the waste that is accepted.

3.3.7 Reuse on-site and off-site

It is common practice for firms to reuse containers and bags after washing, which may still be useful in production operations.

Waste can also undergo reuse off-site, such as plastic drums and plastic bags which are collected by nearby residents or communities that privately reuse the discarded items, often as containers or carrying equipment.

A company initiated a project for reuse and recycling education which involves local residents and a school to reuse plastic drums as pots for flowers and ornamental plant cultivation.

3.3.8 Collection

The collection of municipal solid waste is performed by the twelve local authorities, and is carried out either in-house, outsourced or both for household, commercial and business waste only.

Local authorities do not collect hazardous waste.

Industrial waste is not collected by the local authorities; this is the responsibility of firms:

- the collection of residual waste falls under the responsibility of each firm which must transport and dispose it at transfer stations or directly at the Mare Chicose landfill;
- waste that has a recycling market is either collected by:
 - registered recyclers; or
 - the informal sector.

3.3.9 Transportation

The transport of industrial waste is carried out at the cost of each firm that generates waste. Some firms organize their own waste transport; the vehicle used for the transport of waste must possess a carrier license issued from the Ministry of Local Government.

The Wastewater Management Authority is responsible for the treatment of effluents including domestic and industrial wastewater. Wastewater is collected from industrial premises where no sewage system is in place. The sludge is disposed in the landfill.

3.3.10 Transfer stations

To optimize waste transport to the sanitary landfill of Mare Chicose, five strategically located transfer stations (see Figure 6) operate in the intermediate banking of waste. Table 4 summarizes their respective characteristics.

Table 4: Waste transfer stations

Transfer Stations	Starting Year of Operation	Design capacity (tonnes per day)	Average quantity transferred (tonnes per month)
La Brasserie	1991	250 to 300	7,600
Roche Bois	1992	300 to 400	7,500
Poudre D'Or	2000	170 to 200	5,500
La Laura	2005	125 to 150	4,100
La Chaumiere	2011	350 to 450	8,000

Source: Data from the operators of transfer stations

The Solid Waste Management Division of the Ministry of Environment is responsible for tenders for operation of the transfer stations, including the transfer of waste from the stations to the landfill.

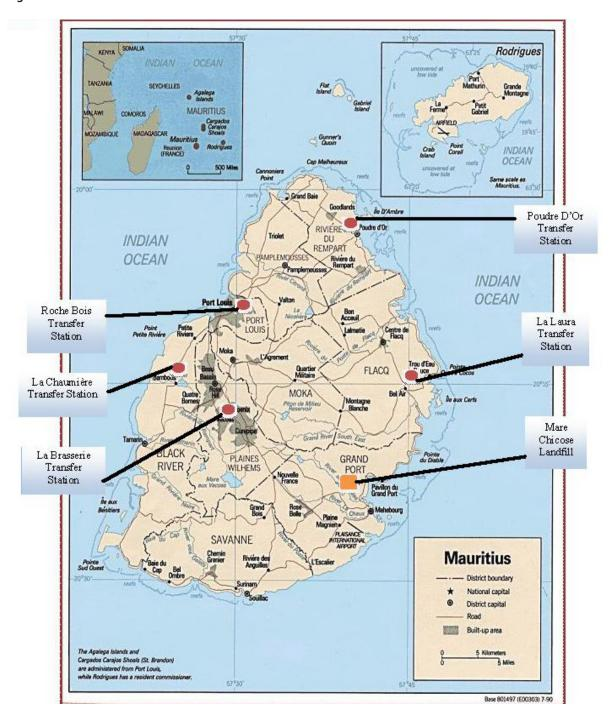
Waste collected by the local authorities and other waste generators transit through the transfer stations where waste is loaded to bigger truck trailers and transported for disposal at Mare Chicose.

The new contract concluded for the management of the transfer station with the contractors at Roche Bois and Poudre d'Or postulates that at least 2 per cent of the waste deposited at this facility must be recovered for recycling.

Aside from formal operators, which are private enterprises, informal waste pickers also operate at a few transfer stations. They focus primarily on waste fractions such as plastics and metal wires and the dismantling of electrical and electronic waste.

Figure 6 shows the location of the transfer stations and of the Mare Chicose landfill.

Figure 6: Location of waste transfer stations and landfill site in Mauritius



Source: Presentation by P. Kowlesser "Solid Waste Management in Mauritius", 10 September 2012

3.3.11 Resource recovery

Several companies registered with the Ministry of Local Government have established an active and essential formal recycling sector; a summary of its activities is provided below.

<u>Plastics</u>: a plant recycling PET bottles based on a mechanical process is operational in Mauritius and produces flakes and granules which are then used as recycled materials to produce hard plastic objects (such as benches).

<u>Card boxes and paper</u>: collected by the formal sector for export or by the informal sector for reuse mainly.

<u>Glass</u>: collected and converted into useful decorative products by one of the recycling companies. However, the current capacity to collect all types of glass waste is limited. Projects are being developed to reuse bottles and other glass objects as support materials for filters (such as in swimming pools) or for decoration. Some glass bottles are collected and melted and sent back to the production line. The recovery of glass entails difficulties that are connected to the perceived hazardousness of broken glass.

<u>Textile</u>: mainly cotton discards are collected, sorted, graded and exported.

<u>Electrical and electronic waste</u>: There are currently no specific e-waste regulations in Mauritius, but an Extended Producer Responsibility (ERP) scheme is under development.

Electrical and electronic waste are either stored on-site or collected for export.

A recycling firm provides a dedicated service for CF lamps: mercury is removed and shipped for treatment abroad.

Tyres: a local company reconditions used tires.

Cooking oil: it is collected from restaurants and exported.

Scrap iron: it is collected and recycled in Mauritius.

<u>Food waste</u>: a municipal composting plant is active which uses undifferentiated municipal solid waste and, following the biological process, separates those waste fractions with a lower organic content.

<u>Wood pallets</u>: wood pallets are mostly reused on-site. In some cases, the wood pallets are sold at a very low cost to the informal sector. However, a recycling company collects the pallets to produce wooden pellets that can be used in boilers; they also produce wood chips (sawdust) which can be used for horse or poultry bedding.

<u>Waste oil</u>: waste mineral oil consists of used hydraulic, compressor and lubricant oils. Lubricant oil is collected from mechanical workshops, garages and car dealers. Hydraulic and compressor oil is collected from industries. Once collected, it undergoes primary filtering to remove course material and heating and centrifugation to remove fine material and water. The product is blended with an energy booster to increase the calorific value up to 38 – 45 MJ/kg (equivalent to HFO). It is to be used in HFO boilers.

3.3.12 Composting

A compost plant with a capacity of 300 tonnes of waste daily, set up by a private promoter, is also operational at La Chaumiere. Given that no segregated collection of municipal waste streams is conducted, the waste treated in this plant consists of residual waste collected by the local authorities. Thus, not only organic waste but all waste fractions undergo the composting process.

A private operator entered a Waste Supply Agreement with the government (SWMD) with no tipping fees; its feasibility was based on sales of compost to cover the operational costs. However, the operator has applied for and has been receiving a subsidy from the government since 2015 for the compost sold on the local market.

This type of processing requires periodical analyses of the compost produced; in fact, international experience has shown that composting residual waste - or even waste fractions enriched in organic components after undergoing mechanical treatments, but which were part of residual waste streams - does not produce high quality compost.

Only the segregated collection of organic waste can guarantee the production of high quality compost.

3.3.13 Other waste treatments

Awareness of the relevance of recovering the value contained in different types of waste is rising in the industrial sectors participating in our study, but a strategic approach is lacking and several industries have not been able to define concrete measures to adequately address the problem.

A major difference is observed with regard to energy efficiency measures implemented. The knowledge to improve energy management and reduce consumption has already been translated into actions, also through projects initiated by the support of energy consultants and auditors. Energy reduction strategies are already in place in several firms.

The industrial waste assessment highlights that the recovery of energy from waste is already being undertaken; specifically, textile, cardboard and plastics are used to substitute fuel - coal - in industrial boilers used for the generation of heat. In line with the energy efficiency approach, efforts are being made to reduce the use of fuel by using textile waste in existing coal boilers.

Some firms of the agro-food industry have already activated the recovery of organic industrial discards; a process is in place to produce pet and fish food.

3.3.14 Disposal

Since recycling is carried out by private actors and there is no energy recovery from municipal waste on the island, composting and landfill disposal are the only two management phases currently being carried out by the public sector.

Since 1997, a single sanitary landfill located in the village of Mare Chicose in the Grand-Port district receives all types of waste:

- Municipal waste, including industrial
- sludge from municipal and industrial wastewater treatment plants
- some types of solid hazardous waste are macro-encapsulated and contained within concrete hazardous waste cells.

The sanitary landfill is owned by the government and managed by Sotravic Limitée (10-year contract since November 2006); previously, it was managed by Société de Traitement et d'Assainissement des Mascareignes Limitée.

The amount (tonnes) of waste disposed at the Mare Chicose landfill over the last three years was:

- 2015: 449,000 tonnes

- 2014: 418,000 tonnes

- 2013: 430,000 tonnes.

In Figure 7 the relevant yearly increase in waste landfilled can be observed with respect to 1997, showing only a minor decrease in 2006.

450,000 400,000 350,000 250,000 150,000 100,000 50,000 1997 1998 1999 2000 2001 2002 2003 2004 2005 2006 2007 2008 2009

Figure 7: Amount of waste landfilled (1997-2009)

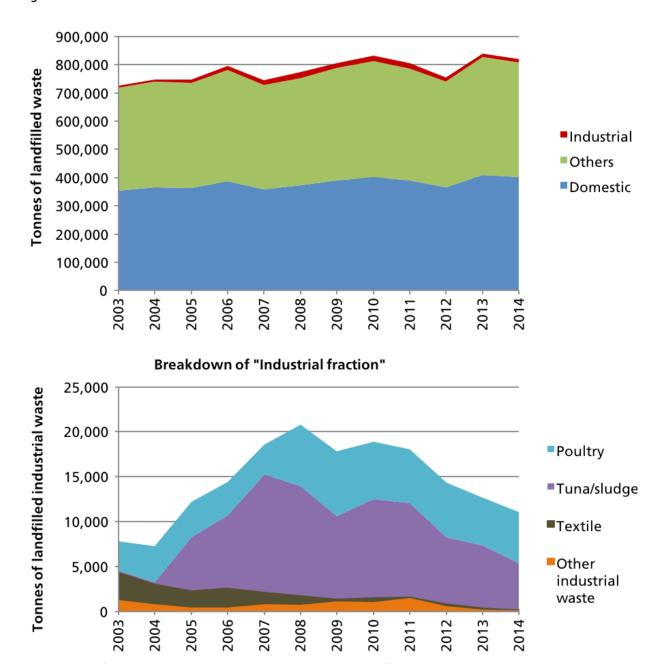
Source: Presentation by P. Kowlesser "Solid Waste Management in Mauritius", 10 September 2012

The total amount of waste landfilled to date (end of 2015) is about 6 million tonnes.

Figure 8 shows the continuous increase in the amount of waste disposed per year¹⁴ since 2003; waste is classified into three broad categories: domestic, industrial and all other waste streams. Based on the data in Central Statistical Office's annual Digest of Environmental Statistics, industrial waste is further divided into textile, tuna/sludge, poultry and other industrial waste, as shown in Figure 8 b. It is noted that textile waste has been constantly decreasing while there has been a surge in tuna and poultry waste: these trends highlight once more the relationship between waste generation and gross output of an industrial sector.

¹⁴ Digest of environmental statistics 2011-2014, Central Statistics Office.

Figure 8: Amount of waste landfilled in Mauritius



Source: Digest of environmental statistics 2011-2014, Central Statistics Office

As of September 2015, an approximate area of 29 ha had been landfilled. Once a new area is developed, the estimated total landfill area will be about 48 ha.

The sanitary landfill has been designed for the disposal of waste in an environmentally safe manner. The key characteristics are 15:

- the impermeabilitation of the bottom of the landfill (composite lining of soil and HDPE);
- the collection of leachate and the carting away to the Roche Bois pumping station to prevent contamination of the ground water;
- abstraction of gas from the landfill for burning in engines for power generation. Three engines operate at the Mare Chicose landfill, with a total installed capacity of 3.3 MW, together with an electrical switchgear and transmission system to the CEB grid, an upgrade of gas collection systems, filters and pumps to maximize the volume and quality of gas extracted ¹⁶. The electricity produced is fed to the grid.

Environmental monitoring is ongoing.

3.4. Export of Recyclable from Mauritius

The data collected throughout the industrial waste assessment show that the export of different recyclable types of waste is widespread in Mauritius: this export activity is fully justified by the island nature of Mauritius. Given that Mauritius is a signatory to the Basel Convention, the shipment is only carried out by registered recyclers/exporters which document their transactions.

Waste trading is a common practice in the global market (as shown in Figure 9). Between 1993 and 2012, global waste trade has been growing constantly in terms of both monetary value and quantity, at a cumulative rate of 10 per cent per year, faster than the trade of all goods, which has been growing at 7 per cent annually.

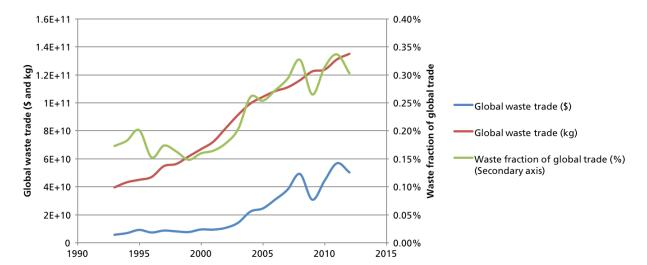


Figure 9: Global waste trade

Source: Own calculation based on UNCOMTRADE database

Data from http://environment.govmu.org/English/Pages/swmd/SWMD-Waste-Disposal-Sites.aspx.

Accessed 21 March 2016.

From http://www.sotravic.net/about-us/project-6-mare-chicose-landfill-gas-to-energy-project.html

Unit prices of globally traded waste, which is considerably influenced by the price of raw materials and fuels, have also been rising on average (Figure 10).

Generalised unit price of traded waste (\$ per kg)

Figure 10: Average unit price of traded waste

Source: Own calculation based on UNCOMTRADE database

Figure 11 provides an indication of the price at which some of the types of waste relevant for the industries included in this Industrial Waste Assessment are being traded for globally. Scap metal fetches higher prices, followed by plastic, newsprint and wood wastes.

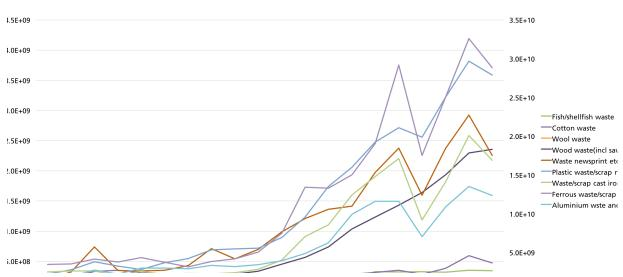


Figure 11: Average unit price of traded waste types

Source: Own calculation based on UNCOMTRADE database

3.5. Waste Flow Description of Current Waste Management in Mauritius

Mauritius' national waste management strategy is currently being revised, and if the overall objective of reducing the amount of waste sent to landfills is to be achieved, the recovery of materials and energy from waste must be significantly increased. Increasing the recovery from different types of waste derived from different origins (household, industrial commercial, business, agriculture) requires, on the one hand, investment in the appropriate infrastructure (measures that are not covered by this report) and, on the other, policy changes, some of which are relevant for industrial waste and will be discussed in the Recommendations section.

In synthesis, waste management in Mauritius has to move towards a more integrated WM system but it must be underlined, as international experience proves, that this modernisation is not going to proceed any faster than what the national income allows. For this reason our report stresses the role of institutional reforms supporting the shift toward a more integrated management.

An integrated WM system can be defined as a system that:

- covers all waste hierarchy phases; it recovers materials from the appropriate waste fractions and energy from the fractions that cannot be recycled or for which energy recovery is more environmentally effective;
- includes different types of infrastructure and plants which support proper collection and recovery from waste;
- manages waste of similar characteristics in the same plants, with the aim of optimizing plants' capacity and operation;
- recognizes the role of the different professional, social and economic actors relevant for waste management, and facilitates the exchange of opinions and resolution of conflicts.

The necessary shift is from a *linear system* in which waste is collected without separating recyclable fractions and sent to a landfill to a more *complex system*. This requires a complete overview of the problem. The **waste flow analysis**, which has been applied in other contexts as well, will be used here¹⁷.

An example of a qualitative flow diagram of waste management in Mauritius is presented in Figure 12. The diagram only shows the flows of the industrial solid waste relevant for the industrial waste assessment as defined in Chapters 4 and 5, and overlap between these industrial wastes and municipal waste management.

The main feature of the waste flow analysis approach is that it distinguishes between fractions that are collected separately to be sent to recycling plants, and residual waste (waste that remains after segregated collection). In Mauritius, no segregated collection of waste takes place, therefore, the diagram can only present the municipal residual waste from collection to the transfer station and, finally, to the landfill.

The diagram shows that industrial waste could undergo segregated collection, thus generating more than one waste flow.

In terms of municipal waste management techniques, this diagram can only include the landfilling of residual waste; this results in a flow diagram which is simplified with respect to WM systems developed in highly industrialized countries, which can include technologies such as anaerobic digestion and thermal treatment plants with energy recovery.

S. Tunesi, S. Baroni, S. Boarini. 2016. "Waste flow analysis and life cycle assessment of integrated waste management systems as planning tools: Application to optimise the system of the City of Bologna". Waste Management &Research Special issue; 34, 933-946.

Figure 12: Waste flows in Mauritius

ONGOING DEVELOPMENT RECYCLERS GLASS GLASS RECOVERY UNDER - GLASS TREATMENT DEVELOPMENT COLLECTION PLASTICS AND E-waste COLLECTED BY INFORMAL PET BOTTLE RECYCLING IN MAURITIUS AND E_waste to EXPORT for RECYCLING SECTOR MUNICIPAL NON SEGREGATED WASTE INDIFFERENTIATED INDIFFERENTIATED WASTE TO COMPOSTING COMPOST TO FIELDS COMPOSTING PLANT TRANSFER STATIONS PLANT OR INDIFFRENTIATED WASTE INDIFFERENTIATED MARE CHICOSE SANITARY LANDFILL PRODUCTION GENERAL WASTE and NON SEGREGATED 888 ENERGY RECOVERY CRASHING and REJECTS FROM COMBUSTION FROM COAL SUBSTITUTION HOMOGENISING TO LANDFILL INDUSTRIAL SOLID WASTE POSSIBLE INDUSTRIAL SYMBIOSIS PROJECT TEXTILE and PLASTICS SEGREGATED TEXTILE TO MATERIAL TEXTILE WASTE RECOVERY AS CONSTRUCTION POSSIBLE INDUSTRIAL SYMBIOSIS PROJECT FOOD SEGREGATED WASTE TO MATERIAL RENDERING PROCESS PER FOOD TO PET FOOD MARKET FOOD WASTE SEGREGATED RECOVERY COLLECTION POSSIBLE REUSE AS POSSIBLE INDUSTRIAL SYMBIOSIS PROJECT WOOD PELLETS COLLECTION

RECYCLER/EXPORTER SEATRANSPORT CARTON

RECYCLERS/EXPORTERS: SEA TRANSPORT TEXTILE BANKING SITE EXPORT

EXPORT

COLLECTION

SITES

PAPER and PLASTICS

RECYCLING

PLANTS

TEXTILE RECYCLING

CURRENT - CARTON BOXES / PLASTICS

collected by INFORMAL SECTOR or REGISTERED

RECYCLERS

CURRENT RECYCLING TEXTILE W. TO TEXTILE TO BANKING

£3

EXPORT

WASTE FLOWS in MAURITIUS - IWA project

Date 29/03/2013 Software Version 2.0.1.4 Database Version 2.0.1.4

Source: Own illustration

This waste flow description of the situation could provide the basic method by which the development of the Mauritian WM system can be undertaken and, if elaborated at a greater detail, it could provide support to planning. In fact, apart from waste prevention, which is a fundamental step in WM but is not included in the diagram, it show how to describe all waste hierarchy phases and thus which flows require the use of plants that could ensure material and energy recovery from waste.

To appropriately use this diagram and to follow the waste in all its flows requires WM planners and administrators to describe a specific integrated WM system, including the types of containers selected for different types of waste collection; in a subsequent step, this description can be used to formulate alternative scenarios in which the recovery of materials and energy is increased by using different facilities, plants and waste organization solutions. Alternative scenarios can thus be compared in terms of environmental impacts and costs.

For the scenarios to provide useful WM alternatives, close attention must be paid to segregated waste collection, and on the basis of the organization of waste collection, three main streams can be generated. In this analysis, these three waste streams are distinguished because different materials or energies can be recovered from different waste fractions and thus strategies specific to each waste stream can be adopted to advance towards a more integrated WM system:

- 1. Compost and energy can be recovered from the organic fractions: when organic waste (either food or green waste) is collected separately, it can be sent to a composting plant or to an anaerobic digestion plant, where both energy/fuel and material (compost) can be recovered;
- 2. Materials can be recovered from the dry fractions of waste: following segregated collection of dry fractions (such as paper, plastic, glass, metals), the flows of recyclables are followed to determine which amount can be recovered nationally and how much needs to be exported.
- 3. Energy can be recovered from residual waste: in Mauritius, this is already being undertaken. In fact, electrical energy is produced by burning the methane collected from the landfill body in dedicated engines. Other technologies adopted in highly industrialized countries include the thermal treatment of residual waste in high scale plants (so-called incinerators).

The subdivision in three main waste flows supports the planner in confronting the complexity of WM because it "requires policymakers to:

- understand the relevance of the collection phase and to distinguish the amounts and quality of waste flows (including composition) that originate in dependence of a specific collection's organization;
- formulate and select effective alternative solutions (scenarios): in each scenario, the type and capacity of plants can be changed for each of the streams independently of the other two;
- assess each technical solution/plant by maintaining the overview of the waste managed, without leaving any waste, facilities, plants or impacts relevant to the WM system outside of the WM system analysed.

3.6 Cost of Waste Management

The 12 local authorities (urban, 5 municipal councils; rural, 7 district councils) are responsible for collecting the waste collection fee, which is included in the municipal tax for the 5 municipal councils. Generators in the rural districts do not pay a collection fee or tax.

The annual average cost of WM for the government budget was MUR 1,193 million from 2013 to 2015.

Current tax collection only covers a share of total waste management costs incurred by public authorities; thus, the cost of providing municipal solid waste collection services, which is estimated at around MUR 693 million per annum, is covered entirely by allocations to the local councils from the government budget.

The costs of waste management also include MUR 200 million per annum for waste management at the transfer stations and MUR 300 million per annum for the management of the Mare Chicose landfill in addition to collection costs.

Likewise, the costs of providing and operating all publicly owned waste transfer stations and disposal facilities are financed directly from the government budget. Users are currently not being charged.

The cost of waste management is defined in the budget under the appropriate line items Capital and Recurrent Costs:

- Capital: new investment and capital projects
- Recurrent: ongoing scavenging services, consultancy services.

The WMS-2011 listed in the costs of solid waste management:

- the collection of waste throughout the island;
- the transportation to transfer stations; and
- the onward transportation and disposal to the landfill.

Penalties are foreseen for the abandonment of waste in non-dedicated areas, and if the transport to transfer stations and landfill is performed by a non-authorized waste carrier.

The WMS-2011 states that as regards the coverage of costs, "it is widely acknowledged that waste producers should be made to pay (through user charges) the full costs of the services and facilities required to manage their wastes." At the same time, it recognizes that "such a policy cannot be introduced overnight."

What is of relevance for the industrial waste assessment is the WMS-2011's statement that "the first ones to be targeted are the industries and commercial activities. It is thus proposed to introduce a waste disposal fee at transfer stations and landfill sites for industrial and commercial operators." Moreover, "a key barrier to progress towards higher recycling rates is the free service being offered to industry and commercial activities in terms of no fees being charged at transfer stations and the disposal sites. We are aware that the imposition of the charging scheme may give rise to more illegal dumping. It is recommended that the penalty for illegal dumping be raised substantially".

However, these provisions have not yet been implemented.

A few elements need to be quantified within the overall costs of managing different types of waste to determine the cost incurred by the public sector for the management of industrial waste:

- the total amount of industrial waste that enters the municipal waste management flow and the cost incurred by the public sector at transfer stations, the landfill and the composting plant that could be allocated to industrial waste;
- the total amount of tax paid to the local authority by individual firms for the disposal of waste generated within the industrial premises and which enter the municipal waste flow;
- at present, a fee only needs to be paid for waste such as asbestos or odorous waste that needs to be treated at the landfill. The WM Strategy 2011 supported the introduction of a fee to be paid by industry for all types of industrial waste deposited at transfer stations or at the landfill. This measure has not yet been implemented, and the relevance of estimating the impact of such fees on matching the cost generated by the management of industrial waste is underlined.

3.6.1 Feed-in tariffs for electricity produced at Landfill

The Central Electricity Board (CEB) is responsible for the distribution and transmission of power in the country. Independent Power Producers (IPP) sell their power to the CEB. There is no fixed feedin tariff for the energy sold to CEB. CEB has been resorting to competitive bidding for the implementation of renewable energy projects by IPP. Thus, each tariff is negotiated with each promoter, depending on the size of the plant, the technology used and the financial viability of the project. A Utility Regulatory Authority is expected to be operational soon, which will regulate tariffs in the future.

Sotravic Ltée operates and maintains a landfill-gas-to-energy facility located at Mare Chicose, which collects landfill gas produced from waste fermentation in the landfill body. Authorization of an Independent Power Producer was concluded in 2009, and the Power Generating Plant came on stream in 2011 with the delivery of up to 3.3 MW power to the CEB. On site, the project has required the procurement and installation of three generators of 1.1 MW each, electrical switchgear and transmission systems to the CEB grid and upgrade of gas collection systems, filters and pumps to maximize the volume and quality of gas extracted ¹⁸.

The CEB has been buying electricity from the landfill-gas-to-energy plant since 2011. The proposed tariff by Sotravic Ltée was higher than the average marginal cost of generation by CEB's plants. Sotravic Ltée entered an Emission Reduction Purchase Agreement on 28 June 2007 for the sale of carbon credits generated by the project. The Maurice Ile Durable Fund (MIDF) approved the financing of MUR 100 million for the project. The Mare Chicose landfill-gas-to-energy project, with an expected reduction of 95,000 tonnes of CO₂ equivalent per annum, was approved at the CDM executive board level and the carbon credit revenue is shared among Sotravic Limitée, the Ministry responsible for WM and the CEB.

18

From http://www.sotravic.net/about-us/project-6-mare-chicose-landfill-gas-to-energy-project.html

3.7 Waste Agents

3.7.1 Formal sector

Waste management is a complex system involving many public and private actors. Table 5 summarizes the role played by the selected actors in the industrial waste assessment project in Mauritius:

Table 5: Roles played by different stakeholders in waste management

Actor	Role in industrial Waste Assessment in Mauritius		
Large industries and SMEs	Generating industrial waste and waste similar to municipal waste.		
	Safely disposing of generated waste.		
	By consignment notes: keep track of transport and management of their waste.		
	Recover materials and energy from waste.		
Ministry of Environment, Sustainable Development, Disaster, and Beach Management	Responsible for the protection of the environment and public health through the proper management of solid and hazardous waste.		
	 formulate WM policies and strategies for the minimization and recovery from waste, storage, collection, conveyance and disposal of waste; 		
	- enforce control of private operators in the field of waste management.		
Wastewater Management Authority	Responsible for the management of wastewater discharges connected to the sewer network and wastewater that is disposed at the pumping station.		
Ministry of Industry, Commerce & Consumer Protection	Promote greening of large industries.		
Ministry of Energy and Public	Setting feed-in tariffs to support the recovery of energy from waste.		
Utilities	Grid codes have been prepared that promote the production of electricity from the following renewable technologies:		
	1. Photovoltaic (PV)		
	2. Wind turbine		
	3. Hydro		
	4. Biomass.		
Ministry of Business, Enterprise and Cooperatives	Support for SMEs in the development of sustainable practices.		
Ministry of Finance and Economic	Detail the WM budget		
Development	Support in defining WM taxes/fees		
Municipal City Council	Responsible for:		
Municipal Town Council	- raising revenue to enable the Municipal City Council,		
District Council	Municipal Town or District Council to perform its functions;		
	 collection and conveyance of waste, with the exception of industrial waste, to disposal sites or waste management facilities; 		
	- control of pollution causing a public or private nuisance.		
Landfill manager	Manage landfill		
Transfer Stations managers	Manage transfer stations and interact with the informal sector		

Registered Waste Transport Carriers	Transport municipal and industrial waste to transfer stations and landfills.			
Recyclers	Recycle plastics into new items; refine exhausted oil; recycle glass.			
Recyclers of waste by export	Export recycled waste fractions.			
Managers of facilities that could provide energy to waste	Define and implement projects for the recovery of energy from different types of waste.			
NGOs	Support awareness and recycling information campaigns;			
	Facilitate encounters and communication between different actors.			
International agencies	Address capacity building;			
	Support, also financially, the development of sustainable practices;			
	Support, also financially, the design of WM strategies.			
International private funders	Analyse and select industrial green economy/best practices and WM enterprises for funding.			
International enterprises	Developing recovery from industrial waste projects and enterprises in Mauritius.			
Research centres	Develop innovative answers to management and recovery from waste;			
	Support incapacity building.			

3.7.2 Informal sector

At present, informal waste pickers are active in nearly all visited industries.

The informal sector also plays a role at a few transfer stations.

The industrial waste assessment did not find any specific organization that monitors health and workplace conditions.

3.8 Preliminary Observations on the Overlap Between the Management of Different Waste Streams

The steps of the internationally recognized 'waste hierarchy' are, in order of relevance:

- minimization
- reuse
- recycling (recovery of materials) and composting
- recovery of energy: anaerobic digestion¹⁹ and thermal treatments
- disposal in landfill.

In international and European WM policies, landfill is always the least preferred option: this is due to the high environmental and social impacts of such plants. Landfill is the WM phase with the highest climate change impacts due to the emission of methane – a powerful greenhouse gas – from biowaste fermentation in the landfill body.

Please note that anaerobic digestion, which involves organic waste, also entails the recovery of compost.

Hence, for this technology, the distinction between material and energy recovery is not as relevant as for other technologies.

EU WM policies, in particular, address the need to reduce the amount of biodegradable waste land-filled: country-specific objectives have been set in EU legislation for a drastic reduction of organic waste being landfilled.

There is currently no overall policy in Mauritius for the segregated collection of recyclable waste: at present the major constraints for initiating this practice is the cost of establishing a segregated collection system.

Differently from household/commercial/business waste, the industrial firms investigated in the industrial waste assessment segregated specific flows of the waste they produce (see Chapter 5). Recycling of industrial waste is carried out when it provides an economic advantage to firms or when recyclers, both from the formal and informal sectors, can benefit from the reuse or recovery of the secondary materials.

After some types of industrial waste are segregated to be recycled, the residual waste is disposed at the Mare Chicose landfill following transport to the transfer station.

A feasibility study could be carried out to assess the conditions under which WM costs could be leveraged to increase the advantage of recycling if taxes for the disposal at transfer stations and landfills were introduced, i.e. if the cost of landfill disposal were increased, the recovery of material or energy from industrial waste could become more cost effective.

4 Methodology for Conducting an Industrial Waste Assessment in Mauritius

The methodology applied in the industrial waste assessment in Mauritius is based on the following key elements:

1. adopt the appropriate **tools to quantify** industrial waste generation and identify types and amounts of solid waste at the national scale per year by each of the selected industries in which industrial symbiosis projects could be implemented.

The tools used were:

- a questionnaire was formulated with contributions from all stakeholders participating in the Steering Committee to be filled by individual firms;
- on-site visits to 23 firms in the selected industries;
- a selection of the types of solid waste that could form part of an industrial symbiosis approach was performed on the basis of waste type suitability for material or energy recovery and on the basis of the amount available per year (as reported in the questionnaires);
- analyse data made available from the Statistics Mauritius on each industry's gross output and from the Business Registration Department on each firm's turnover. These gross output and turnover data were used to estimate the amount of relevant waste types at national level generated per year in each industry (scaling-up);
- on the basis of the quantification performed in 1., analyse the legislative and institutional national framework to identify the obstacles and opportunities for the development of projects for the recovery of materials and energy from industrial waste in Mauritius;
- 3. identify the **relevant actors** of industrial waste management, facilitate the sharing of different points of view and support the elaboration of common industrial symbiosis strategies;
- 4. address **capacity building**: strengthen the ability of public authorities to interface with industrial management and deepen the industrial management's knowledge of the legislative framework related to WM.

4.1 Selection of Industries and Individual Firms

The description of the manufacturing production segment presented in section 3.1 discusses the most relevant industries contributing to manufacturing. Thus, on the basis of their relative relevance, the industries selected for this industrial waste assessment were²⁰:

²⁰ Statistics Mauritius - NSIC. 2016. Statistics Mauritius - NSIC. [ONLINE] Available at: http://statsmauritius.govmu.org/English/Pages/NSIC.aspx. [Accessed 11 June 2016].

- Manufacture of textile and wearing apparel (NSIC divisions 13 and 14) comprising textile and wearing apparel firms.
- Chemicals and chemical products (NSIC divisions 20-21) comprising firms involved in the preparation of basic pharmaceutical products.
- Printing and reproduction of recording media (NSIC division 18) comprising firms involved in printing and service activities related to printing.
- Manufacture of food products (NSIC division 10 and 11).

Given that the food industry is heterogeneous, with processes, operations, products and waste differing significantly, the firms belonging to it were divided into **three sub-industries**: poultry, seafood and beverages and bottling. To create these sub-industries, we adopted a grouping methodology at the level of NSIC sub-classes which partially deviated from the NSIC structure of the corresponding group: given the objective of the project, firms were grouped into sub-groups that generate similar types of waste.

- Poultry based on NSIC division 10, group 101: the operations performed by the firms that fall within this sub-industry can be described as processing and preserving of poultry, other meat, n.e.c., e.g. production of hides, production of meat products, e.g. sausages, slaughterhouses.
- **Seafood** based on NSIC division 10, group 102: the operations performed by the firms that fall within this sub-industry can be described as processing and preserving of fish and other seafood products.
- Beverages and bottling NSIC division 11 group 110, class 1104: the operations performed by the firms that fall within this sub-industry can be described as manufacture of mineral waters and other bottled waters, soft drinks and non-alcoholic beverages, mineral and bottled water. Additional operations included in this sub-industry are manufacture of fresh liquid milk, pasteurized, sterilized, homogenized and/or ultra-heat treated, manufacture of milk-based drinks, manufacture of fruit or vegetable juices and production of concentrates from fresh fruits and vegetables.

A list of all firms that fall into one of these three sub-industries (poultry; seafood; beverages and bottling) can be found in Annex 1. The list was drawn based on data obtained from the Statistics Mauritius and the Companies and Business Registration Integrated System.

The 23 firms from the relevant industries were selected by the Technical Working Group (TWG), a sub-committee of the Steering Committee. Of the 23 firms surveyed, one was not included in the results of the study as it fell outside any of the industries or sub-industries considered here.

Business Mauritius played an active role in selecting the relevant firms and was instrumental in involving the firms' management in the industrial waste assessment.

4.2 Questionnaire and Process Flow Diagram

A questionnaire was used to collect data from each firm. It was devised in a user friendly manner to guide the firms in collecting waste data on their production process. The questionnaire was finalized by the TWG in collaboration with the UNIDO team and can be found in Annex 2.

The questionnaire required each firm to reconstruct the process flow diagram/s for their industrial activities: the process flow diagrams required firms to determine where waste – both industrial or similar to municipal waste – is produced.

This activity proved particularly significant for understanding at which industrial stage waste that could potentially be covered by industrial symbiosis is generated and which activities are carried out that generate waste that can be considered similar to municipal waste and can thus be merged in the management of the municipal solid waste stream.

Although the questionnaire collected data on wastewater generated and energy consumed on-site, the scope of the project only addresses industrial symbiosis recovery of industrial solid waste.

4.3 Site Visits and Filling in of Questionnaires

All the firms were visited by the UNIDO team at least once to discuss the questionnaire with the firm's management, explain the data required (type and amount of waste generated) and the process flow diagram. The filling in of the questionnaire was carried out by the technical staff of the each firm.

During each visit, a walk through analysis was conducted to understand the different processes and unit operations of each firm.

The data provided were used to build the generic process flow diagrams illustrated in Section 5.4. Such general process flow diagrams highlight the processes units that generate waste which could undergo industrial symbiosis projects; such tools could support further analysis of firms that belong to the selected industries but are not included in the industrial waste assessment.

As expected, in most cases, data were not easily and readily available and additional visits were necessary to complete the exercise.

4.4 Selection of Relevant Waste Types and Estimates of Amounts of Industrial Waste at the National Level

For each industry, the different types of waste were classified according to:

- the main waste fraction to which they belong; and
- the current type of management (see Table 7).

Subsequently, the waste suitable – for characteristics and amount – to beconsidered for industrial symbiosis was identified (see section 5.3).

Two types of quantitative analysis were performed:

- for each industry, all different types of waste produced were determined based on their relative relevance (see pie charts in section 5.3): these charts only provide indicative values given the non-homogeneous way in which the questionnaires were filled in by the individual firms on the types of waste not relevant for industrial symbiosis;
- an estimate of the amount of waste available at the national level was performed (scaling up) only for each type of waste suitable for coverage under an industrial symbiosis project (see Table 9).

4.4.1 Gross output data for each industry

To scale up the relevant waste generated per year in each sub-industry at the national level, different approaches were explored. The independent variable used for the estimates was 'turnover' (or gross output). This variable, for instance, proved more reliable than the number of employees. The underlying assumption is that firms belonging to a certain industry or sub-industry operate with a similar production process, thus resulting in an amount of waste generated that is directly proportional to the overall production output. The general process flow diagrams generated in the course of the industrial waste assessment (see section 5.4) illustrate this assumption in more detail.

The calculation for the scaling-up at national level required some further assumptions. In particular, while the data collected from the questionnaires on the amount of waste and on individual firm *turnover* referred to the year 2015, the values of *gross output* at the national level were only available up to the year 2013. Thus, to scale-up the amount of waste referring to the year 2015, the values for gross output for 2015 were estimated.

The values of gross output for the year 2015 for the textile and wearing apparel (NSIC 13 and 14), the chemicals and chemical products (NSIC 20 and 21), the printing and reproduction of recording media (NSIC 18) and the food industry (NSIC 10 and 11) were extrapolated on the basis of the value for gross output²¹ for the years 2009 to 2013, taken from the Production Account of the Industrial Sector by industry group table (in the Digest of Mauritius Industrial Statistics, issued annually by the Statistics Mauritius).

The resulting gross output trends for each industry considered and the values for 2015 are shown in Figure 13.

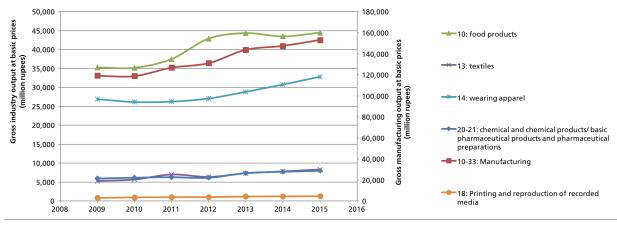


Figure 13: Gross output projection for each industry considered up to 2015

Source: UNIDO calculations based on gross domestic product/gross value added by industry group at current basic prices, 2012 – 2015 from the National Accounts Estimates, June 2015 Issue by the Statistics Mauritius

²¹ Gross domestic product/gross value added by industry group at current basic prices, 2012 – 2015 were taken from the National Accounts Estimates, June 2015 issued by the Statistics Mauritius.

The extrapolation to 2015 of gross output data are based on the following assumptions:

- Production is growing at the same rate as value added, given that:

Gross Output = Value Added + Intermediate Inputs

- Wearing apparel is growing at the same rate as textiles.
- Chemicals is growing at the same rate as "others" in the table: gross domestic product/gross value added by industry group at current basic prices, 2012 2015.
- Printing is growing at the same rate as "others" in the table: gross domestic product/ gross value added by industry group at current basic prices, 2012 – 2015.

The values of gross output for the poultry, seafood, beverages and bottling sub-industries were estimated by adding up the 2015 turnover of all firms considered to fall into these groups. A list of these firms can be found in Annex 1.

At industry level, gross output can be approximated to the sum of the total turnover of firms in the given industry.

4.4.2 Turnover of individual firms

Obtaining homogeneous and comparable data for the turnover of individual firms required a specific procedure involving the collection of specific documents; this procedure was made necessary by the fact that not all firms volunteered to provide this value and those that did often provided general overall values.

The value of each firm's turnover was obtained from profit and loss statements available from the Corporate and Business Registration Department (data for the year 2014-2015). The forms were downloaded from the Companies and Business Registration Integrated System website (accessible at https://portalmns.mu/MNSOnlineSearch/GetCompanies?doAction=removeOrder).

4.5 Scaling up of the relevant waste types per industry

Assuming, as described in the preceding sections, a linear relationship between the independent variables 'turnover/gross output' and 'amount of specific type of industrial waste generated per year', the turnover of each firm belonging to a specific industry was plotted against the amount of each relevant waste, and a linear relationship was assumed with an equation that intercepts the axes at (0.0) values.

A generic example of the method adopted for each industry or sub-industry is presented in Figure 14.

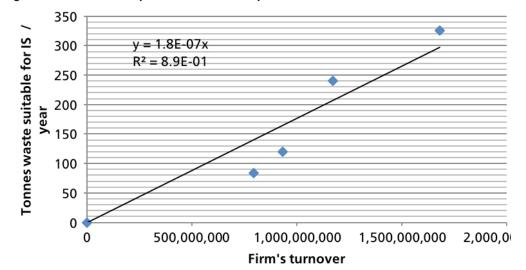


Figure 14: Generic example of the relationship between waste relevant for IS and firms' turnover

Source: UNIDO calculations

The equation of the line was used to calculate the total amount of waste generated per year by the entire industry at national level, by substituting the independent variable (the x value) with the gross output value for the entire industry. All estimated values are summarized in Table 9 in section 6.1.

4.6 Capacity Building

The industrial waste assessment resulted in a relevant capacity building outcome, which addressed both the private and public sectors. This positive outcome is the result of the detailed application of the proposed industrial waste assessment methodology and the continuous exchange of information, the shared analysis of legislation and the exchange of points of view among all relevant actors involved in industrial waste management.

A first meeting with the selected firms, the members of TWG and the UNIDO team was held at the inception of the project to share the objectives of the study and the various steps and processes included in the methodology with the firms' management. The meeting was interactive and all questions and concerns of the participating firms were considered and answered.

Once the questionnaire had been agreed on, a two-day capacity building workshop was held for all stakeholders involved, including representatives of the selected firms, members of the Steering Committee and TWG as well as representatives of recycling companies. During the workshop, different regulations and legislation on the environment and waste management were also discussed and which directly involve the Ministry of Industry, Commerce & Consumer Protection and the Ministry of Environment.

After the workshop, the questionnaires for the industrial waste assessment were distributed and on-site visits were carried out to each participating firm. The up-scaling calcutions for estimated values for industrial waste, which could be covered by an industrial symbiosis project, were carried out based on data gathered from the questionnaires during the site visits, and other secondary data sources. A draft report was prepared and shared with Mauritian institutions and the Steering Committee for comments.

A validation workshop was then held with all ministries involved, all participating firms and the majority of active recycling enterprises in Mauritius.

The positive outcomes of the capacity building exercise were strongly appreciated by all actors involved, which can first and foremost be associated with the high interest and strong involvement of the private sector as well as to the:

- detailed analysis of each firm's industrial process flow conducted during the on-site visit(s);
- follow-up by the local UNIDO team with each firm to support the filling in of the questionnaire and the design of the process flow diagram;
- presentation of the criteria that can generate an effective waste management framework;
- an in-depth and open discussion with the relevant ministries about a list of recommendations addressing, inter alia, the national legislative and institutional framework.

5 Types of Waste Generated and Analysis of Process Flow Diagrams for the Industries

5.1 The Industries Analysed

To estimate the amount of industrial waste that could become part of an industrial symbiosis framework, the most important industries in terms of gross output (turnover) were selected for the industrial waste assessment in Mauritius:

- Food products (NSIC 10): of which the following sub-industries were analysed:
 - Poultry
 - Seafood
 - Beverages and bottling
- 2. Textile (NSIC 13 and 14), which includes the textile and wearing apparel industries
- 3. Chemicals and chemical products / basic pharmaceutical products and pharmaceutical preparations (NSIC 20-21)
- 4. Printing and reproduction of recording media (NSIC 18).

Table 6 summarizes the gross output of each industry and sub-industry, the percentage of their contribution to Mauritius' overall industrial gross output and the percentage of each industry covered by the industrial waste assessment questionnaire. In Mauritius, the manufacturing sector contributed 14.8 per cent of GDP in 2015 (Statistics Mauritius).

Table 6: Characteristics of selected industries and % of industries represented by the industrial waste assessment

Industry	Gross output of industry 2015 (in MUR million)	% of manufacturing gross output (NSIC: 10-33) 2015	% of industries' or sub- industries' gross output surveyed by questionnaire	# of companies surveyed	# of companies in industries and sub- industries	% companies surveyed by questionnaire
Food product	44486 *		0.1	9	107 (2013)	8
Poultry	5799 **		81	3	9 **	33
Seafood	8174 **	29	3	3	12 **	25
Beverages and bottling	2974 **		33	3	6 **	50
Textile and wearing apparel	41091 *	27	16	6	189 (2013)	3
Chemical	7970 *	5	21	6	31	19
Printing	4563 *	3	4	2	36	6

^{*}Source: 2013 gross output from "Mauritius Industrial Statistics digest 2014, June 2015" extrapolated to 2015

^{**} Source: Values estimated by adding up the turnovers of 2015 (obtained from the Companies and Business Registration Integrated System (CBRIS)) of all exporting and non-exporting firms considered to fall into these sub-groups (see Annex 1)

5.2 Solid Waste Types Generated in the Selected Industries and Current Management Practices

The firms – both export and domestic market-oriented – at which on-site visits took place showed a serious interest in improving their environmental performance. Many of them had already carried out energy audits and implemented energy efficiency improvements with the help of expert consultants and auditors. Several have ISO 9000 or 14000 certification. Wastewater treatment is also performed in the firms for which it is relevant.

A recycling industry exists in Mauritius, which is fairly diversified in its capability, is committed to improving waste collection and material recovery from waste. Many firms already recycle some of their waste, but it was observed that not all firms are aware of the wide range of options offered by registered recyclers. At the same time, several industries' waste is collected by the informal sector, primarily for reuse.

The contact with the firms' management demonstrated that at this stage, many would consider the implementation of practices that could increase the:

- recovery of materials from the waste already being separated within the firm;
- segregated collection of waste that could be recycled.

Table 7 lists the different types of solid waste which have been recorded in the questionnaire, grouped by industry and the waste management practices currently being applied for each type of waste; the table also lists different types of waste common to all industries analysed.

Table 7: Solid waste types recorded during industrial waste assessment

Sector	Solid Waste	Current Management	
Food - poultry	Organic waste from poultry (including offal, feathers, head, contaminated birds, feet, blood,	Material recovery to produce flour for pet food	
	fat)	Landfill	
	Carton boxes / paper	Landfill: too dirty to be accepted for recycling	
	Plastics	Landfill: too dirty to be accepted for recycling	
	Faeces and farm waste	Composted and compost to local market	
Food - seafood	Organic waste from fish (including whole dead fish, fish bones and fish internal waste)	Landfill	
	Fish food packaging (plastics)	Landfill: too dirty to be accepted for recycling	
	Salt	Landfill	
	Used Oil	Recycling	
Food - bottling	HDPE	Recycling	
	Organic waste including plastics	Landfill	
	Carton boxes	Recycling	
	Milk powder packaging (composite bag made of paper and plastics)	Recycling	
	Metal drums	Recycling	
		Reuse	
	Scrap metal	Recycling	
	Paper	Recycling	
	Glass bottles and debris	Recycling	
		Landfill	
Textile and	Yarn and cotton fabric	Recycling	
wearing apparel	Woollen fluff	Landfill	
	Obsolete chemicals	Storage	
		Landfill	
Chemical	Chemical waste	Storage	
	Metal drums	Reuse (after cleaning in firm)	
Printing			
3	Paper to be kept confidential	Landfill	
	Plastic toner container	Storage	
All sectors	General waste (canteen, offices, sweepings)	Landfill	
	Carton boxes / paper	Recycling	
	Plastics	Recycling	
	Wooden pallets	Reuse	
		Recycling	
	Exhausted oil	Recycling	
	E-waste, Batteries, Lighting equipment	Recycling	
		Storage (if potentially hazardous)	
	Scrap metals	Recycling	
		···, -····	

On the basis of the application of the industrial waste assessment methodology, the industrial waste generated at the industrial sites can be classified into the following types:

- 1. waste relevant for the industrial waste assessment because it can undergo material and/or energy recovery within the scope of an industrial symbiosis project;
- 2. waste similar to municipal waste which, following collection and transport organized by the firm, enters the municipal waste stream and is thus eventually disposed at the Mare Chicose landfill;
- 3. industrial waste (such as plastic bags containing residuals) which is not similar to municipal waste but is mixed with general waste and, following collection, enters the municipal waste stream and is disposed at the Mare Chicose landfill;
- 4. waste which is already part of the recovery supply chain because it is collected by registered recyclers, such as:
 - paper and cardboard
 - · plastic films and bags
 - wooden pallets
 - used oil;
- 5. waste collected by informal recyclers and individuals primarily for reuse, such as plastic bags, drums and carton boxes;
- potentially hazardous waste stored in dedicated areas: this will be conferred against payment to the Interim Hazardous Waste Storage Facility, once in operation, where it will be stored and prepared for shipment;
- 7. hazardous waste exported: on the basis of the Basel Convention, which Mauritius has signed, necessary permits/clearance must be obtained from relevant authorities before exporting such waste;
- 8. potentially hazardous electronic waste, currently being stored, such as neon lamps.

5.3 Approximate Distribution of Types of Waste per Industry

The waste assessment questionnaires supplied to the firms asked for quantitative information about the amount of waste generated annually for different waste types. Based on this information, the amount of waste of different types can be estimated for each specific industry investigated. The results are presented in the following sections.

The main caveat of these findings is that the amount of the different types of waste, derived from adding different waste fractions together, should only be considered approximate values for the following reasons:

- the preliminary nature of the industrial waste assessment and the small sample size; the maximum number of firms per industry was six;
- the scaled up value for each type of waste at industry level is highly biased by the gross output of the sample of participating firms and that of the industry. It assumes a homogeneous generation of waste throughout the industry;

the amount attributed to a specific waste fraction is associated with a high uncertainty due to the fact that not all answers to the questionnaire covered the same types of waste. In fact, some firms focused on waste generated by their main industrial processes, while others also included waste generated in offices and canteens. Moreover, different types of waste have been included under the same waste heading. As a result, different types of waste could be classified under the same fraction (such as paper and plastics under packaging or organic waste under general waste and sweepings).

Table 8 provides an example of the difference in quality of data collected, which leads to uncertainties in the addition of some of the waste fractions:

Table 8: Example of data quality on the amount of different types of waste in a specific industry (six firms)

Type of waste	1	2	3	4	5	6
Waste relevant for IS	+	+	+	+	+	+
Paper of different types and quality	0	0	0	0	+	+
Carton boxes of different quality	+		+	+	+	+
Plastics of different types and quality	*	+	+	+	+	+
Wood and wooden pallets	*		+	Р	Р	Р
Metal waste of different types and quality	*		+	+	+	
Obsolete chemicals	0		+	+		
Mixed e-waste	*	*	Р	Р	Р	Р
Glass	0					+
Used oil	0	L	L	L	L	L
General waste (including kitchen)	0	+	+	+	0	+

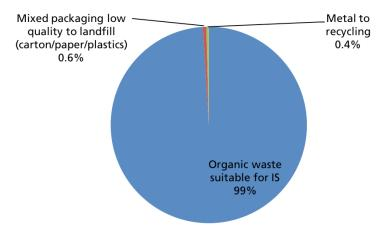
- + type and amount of waste provided in detail
- 0 waste type not included in the firm's answer
- * waste type listed but amount not provided
- P waste type quantified by pieces but not weight
- L waste type quantified by volume and not weight

5.3.1 Approximate distribution and quantity of waste types in the food - poultry sub-industry

The total amount of waste recorded for the three firms sampled from the poultry sub-industry was over 7,100 tonnes for the year 2015.

Figure 15 illustrates the approximate percentage distribution of waste types generated in the poultry sub-industry. It shows that organic poultry waste suitable for industrial symbiosis – consisting mainly of organic waste from poultry, blood and fat – constitutes 99 per cent of total waste generated.

Figure 15: Approximate percentage distribution of waste types generated in the poultry sub-industry



Source: Own calculation

The other types of waste, namely packaging (dirty cartons, paper, plastics) and metals represent less than 1 per cent of the total waste generated in the sub-industry.

It was not possible to quantify the amounts of other types of waste mentioned in the firms' answers, such as used oils and e-waste.

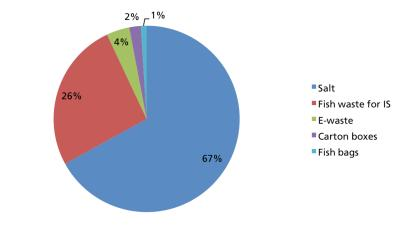
5.3.2 Approximate distribution and quantity of waste types in the food - seafood sub-industry

The seafood sub-industry consists of seafood (fish) processing industries and the manufacturing of salted fish, which are different processes and thus generate different types of waste.

The total amount of waste recorded for the firms of this sub-industry was 150 tonnes for the year 2015.

Figure 16 shows an approximate percentage distribution of waste types generated in the seafood sub-industry, where salt is the main waste of the salting fish industry followed by fish waste from the fish processing industry. Unfortunately, the largest firms of this sub-industry did not participate in the study.

Figure 16: Approximate distribution of waste types in the seafood sub-industry



Source: Own calculation

5.3.3 Approximate distribution and quantity of waste types in the food - beverages and bottling sub-industry

All beverages firms visited (both alcoholic and non-alcoholic beverage firms), edible oil and dairy industries were grouped in the beverages and bottling sub-industry.

The firms of the bottling sub-industry visited did not generate any types of waste that could be covered by an industrial symbiosis project. The total amount of waste recorded for the three firms in this sub-industry was over 700 tonnes for the year 2015.

Figure 17 shows an approximate percentage distribution of the different types of waste generated in the food – beverages and bottling sub-industry: the waste produced is highly heterogeneous. The main waste from this sub-industry is mixed general waste primarily composed of organic residues often contaminated with plastics and, to a lesser degree, with metal waste, glass and carton.

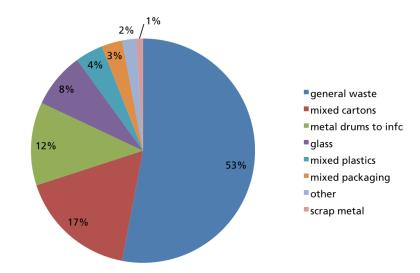


Figure 17: Approximate distribution of waste types in the beverages and bottling sub-industry

Source: Own calculation

It is worth pointing out that one firm separated the different types of waste in separate containers; other firms did not separate waste and, as further discussed in the recommendations section, an expansion of this practice could result in further types of waste for recovery.

5.3.4 Approximate distribution and quantity of waste types in the textile and wearing apparel industry

The textile industry including wearing apparel represents 25 per cent of the manufacturing sector.

The total amount of waste recorded for the six firms in this industry was around 2,200 tonnes for the year 2015.

3%

2% 0%

fabric wastes

general wastes

carton wastes

plastic wastes

metal wastes

58%

Figure 18: Approximate distribution of waste types in the textile and wearing apparel industry

Source: Own calculation

Figure 18 presents the approximate percentage distribution of the different types of waste generated in the textile and wearing apparel industry. Fabric waste represents 58 per cent of the total waste generated, followed by mixed general waste, which is mainly of an organic nature, originating from the firms' canteens.

paper wasteswood and wooden pa

other

5.3.5 Approximate distribution of waste types and quantity of waste in the chemical industry

The chemical industry includes the manufacturing of paints, detergents and plastic pipes.

The firms visited in this industry did not generate any type of waste that could become part of an industrial symbiosis project.

The total amount of waste recorded for this industry was over 1,100 tonnes for the year 2015.

Figure 19 shows an approximate percentage distribution of the waste types generated in the chemical industry. The waste types generated in the chemical firms is quite heterogeneous. The main types of waste in the chemical industry include different types of plastics and metal drums which can be used to store raw materials, followed by general waste and wooden pallets.

tin cans for recycling 0.04%

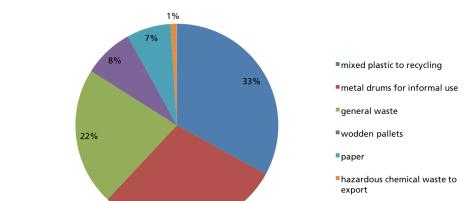


Figure 19: Approximate distribution of waste types in the chemical industry

Source: Own calculation

5.3.6 Approximate distribution and quantity of waste types in the printing industry

The printing industry has diversified over the years. It initially only involved the printing of paper; now it is an important industry that manufactures a variety of products ranging from utilities bills, bank cheques, etc.

The firms visited in this industry do not generate waste types that could become part of an industrial symbiosis project.

Figure 20 presents an indicative percentage distribution of the waste generated in the printing industry. The main type of waste generated is waste paper followed by industry-specific plastic containers.

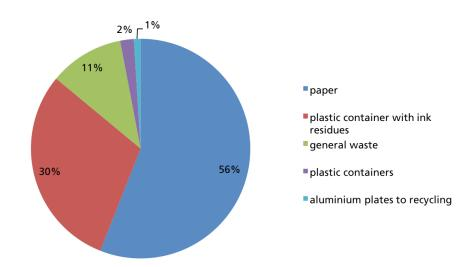


Figure 20: Approximate distribution of waste types in the printing industry

Source: Own calculation

5.4 Process Flow Diagrams

Each firm participating in the industrial waste assessment project provided a production process flow diagram highlighting the inputs and outputs of each process unit, including solid waste and wastewater.

From the different and detailed flow diagrams provided by each firm, general process flow diagrams were reconstructed for those industries whose waste types are more relevant for the industrial waste assessment.

From these flow diagrams, the processing units generating the waste types listed in Table 9 can be determined. This industrial waste assessment outcome may support the identification of waste which could become part of an industrial symbiosis project in similar firms of the same industry, which are not included in this investigation.

5.4.1 The textile and wearing apparel industry

The following process flow diagram specifies the processing units, the input of resources and the detailed outputs of the different waste types for the textile and wearing apparel industry.

Textile Steam from Boiler - Plastics Thermal Oil Wood in Pallets - Knitting Oil Steam from INPUTS Carton Boiler Dyes and Auxillaries Yarn in Dyes and packagings Auxillaries Water Water Chemicals Chemicals Yarn in packaging, Finished fabric Dyed fabric Packing and Warehouse Knitting fabric Dyeing Finishing delivery transported in pallets - Wooden Pallets - Wood in Pallets - Fabric Waste - Fabric Waste - Plastics - Yarn Waste - Fluffs OUTPUTS - Paper - Carton - Knitted Fabric - Paper - Paper - Chemical Waste Waste - Carton - Fluffs - Effluent - Carton - Paper Discharge - Plastic - Plastics Wrappings - Carton - Metal Waste - Effluent Discharge - Used Oil

Figure 21: Process flow diagram for the textile industry

Source: Own drawing

In the textile industry, the types of textile waste relevant for industrial symbiosis projects are generated at the following unit:

- in knitting, both yarn and fabric waste is generated
- in dying: regardless whether dying takes place before or after knitting, yarn or fabric waste is generated
- finishing.

Other types of solid waste not relevant for industrial symbiosis projects are generated at every unit.

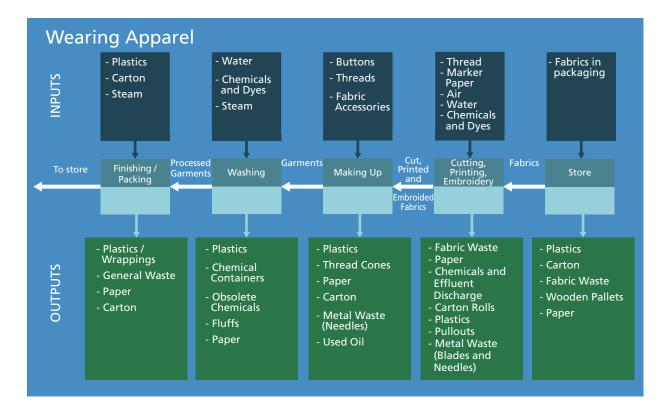


Figure 22: Process flow diagram for the wearing apparel industry

Source: Own drawing

In the textile and wearing apparel production processes, knitting and dying can be performed in varying order: the diagrams provide only one type of organization, which was found more relevant in the selected firms visited.

In the wearing apparel industry, the general process flow diagram shows that types of textile waste relevant for industrial symbiosis projects are mainly generated at the following unit:

- cutting.

5.4.2 Poultry sub-industry process flow diagram

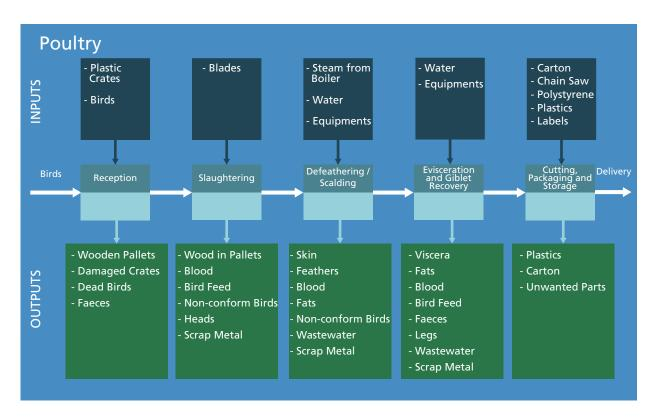
The process flow diagram for the poultry sub-industry shows the different units in which organic waste that can become part of an industrial symbiosis project is generated:

- Chicken reception
- Removal of unwanted body parts
- Processing for recovery of useful parts.

Chicken reception and the packaging units generate paper, plastic and wooden types of solid waste.

This organic waste could become part of an industrial symbiosis project, as described in section 6.1. In fact, a portion of this waste is already undergoing material recovery.

Figure 23: Process flow diagram for the poultry sub-industry



5.4.3 Seafood sub-industry

The process flow diagram for the seafood sub-industry presents the units in which organic waste is generated:

- at reception, non-conform fish is discarded
- at scaling, evisceration and filleting, several fish parts are severed and discarded.

This organic waste could become part of an industrial symbiosis project, as described in section 6.1.

Seafood - Fish Food - Water - Water - Water Carton - Ice Polystyrene - Wooden - Equipments - Salt INPUTS - Plastics Pallets **Equipments** - Labels Reception and Store Killing and Scaling Filleting or Salting Packaging and Delivery Storage - Blood - Blood - Blood - Plastics - Wooden Pallets - Wastewater - Scales - Skin - Carton OUTPUTS - Fish Food Bags - Viscera - Flesh - Heads - Unwanted Parts - Non-conform - Tails - Faecal Waste - Fish Bone - Plastics - Wastewater - Fish Feed - Salt - Scrap Metal - Wastewater - Scrap Metal

Figure 24: Process flow diagram for the seafood sub-industry

5.4.4 Bottling and beverages sub-industry

In the bottling and beverages sub-industry, no types of waste are generated which could become part of an industrial symbiosis project.

The process flow diagram shows that each unit generates various types of waste that could be considered similar to municipal waste, and are actually currently being managed in the general municipal waste system. The organic waste generated is mixed with other fractions and is currently not of adequate quality to be recycled. Separate collection of organic waste could increase the amount available for treatment such as composting.

Bottling and Beverages - Water - Carton - Constituents - Water - Additives - Carton - Heat - Plastics - Equipments - Labels - Glass Blending / Processing Bottling and Storage Conditioning - Wooden Pallets - Organic Waste - Organic Waste - Plastics - Empty Bales - Scrap Metal - Scrap Metal - Cartons - Broken Glass - Carton - Wastewater - Wastewater - Plastics - Organic Waste - Drums - Paper

Figure 25: Process flow diagram for the bottling and beverages sub-industry

5.4.5 Printing and reproduction of media industry

No waste listed in the process flow diagram for the printing and reproduction of media industry is suitable for an industrial symbiosis project. Other types of waste are already being recycled; potentially hazardous waste is stored pending the operation of the hazardous waste intermediate facility.

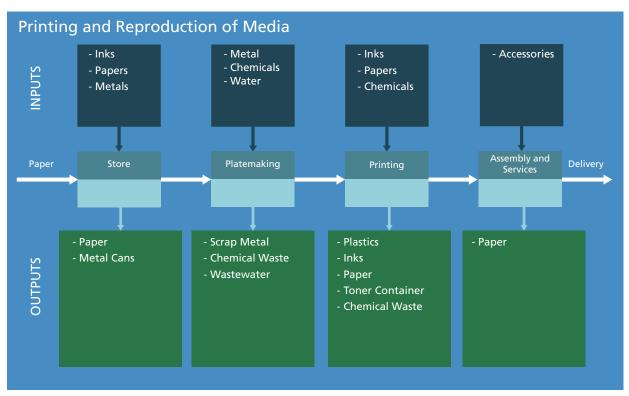


Figure 26: Process flow diagram for the printing and reproduction of media industry

5.4.6 Chemical industry

The chemical industry generates types of waste that is currently being recycled or disposed in the general municipal waste system. No waste of the chemical industry is suitable for an industrial symbiosis project.

Chemical Products - Chemicals - Water - Plastic - Additives - Paper - Chemicals - Carton Packing and Processing . Formula - Obsolete Chemicals - Chemical Waste - Wastewater - Paper - Metal Waste - Chemical Waste - Plastics OUTPUTS - Plastic - Plastic - Carton - Wooden Pallets - Metal - Metal - Chemical Waste

Figure 27: Process flow diagram for the chemical products industry

Source: Own drawing

5.5 Current Solid Waste Management of Industrial Waste not Relevant for Industrial Symbiosis

The outcome of the on-site visits, the information collected via the questionnaires and further interviews with the firms' management showed that a high share of the solid waste generated by the industries involved already have good practices for waste management in place (as indicated in Table 7):

- different waste types are kept separate within the industrial premises
- waste fabrics are collected by recyclers for export
- suitable waste fractions, such as carton or plastics are sent to local registered recyclers
- in some cases, the carton boxes are sold to the informal sector
- potentially hazardous waste is in storage, waiting to be transported to the Interim Hazardous Waste Storage Facility (once in operation)

- wooden pallets are reused and, when necessary, sent for repair or recovery of the material by one recycling enterprise
- metal and plastics drums are reused through the involvement of the informal sector, which might include local communities for reuse
- metal drums and scrap metals are also sent to a recycling enterprise
- waste oils are collected and sent to recycling companies already operational in Mauritius.

5.6 Observations on the Recovery of Different Types of Waste Generated in the Industries Investigated

The results of the industrial waste assessment reveal that there are three main categories of waste generated in the industries investigated:

- waste types that could become part of an industrial symbiosis project, some of which are already being carried out;
- waste which is already collected in a segregated way because a domestic or international market exists for the recycled materials or because possibilities for reuse exist;
- residual waste which cannot be recycled and is currently merging with municipal waste streams and is landfilled.

Chapter 6 discusses opportunities for industrial symbiosis.

As regards the waste currently being recycled, some firms were not fully aware of existing recycling operators: the creation and consolidation of relationships between waste generators and registered recyclers is relevant for the ministerial offices that contributed to the industrial waste assessment.

For certain specific types of waste, the need to improve the interface with the relevant enforcing agencies emerged in order to accelerate recycling and export authorization procedures. The majority of the firms' management indicated that the Ministry of Industry, Commerce & Consumer Protection could play a role in facilitating such exchange.

At the same time, the informal recycling sector needs to become the object of institutional attention:

- how many workers does it involve?
- what are the working and health conditions, in particular at the transfer stations?
- how can this sector be supported without creating conflict with registered recyclers?

As regards the management of recyclable waste, the relationships the industrial waste assessment activated with the firms' management demonstrates that at this stage, many would consider extending the implementation of practices such as:

- the recycling of waste which is already being segregated, in particular e-waste and hazardous waste;
- the segregated collection of waste that could be recycled.

6 Opportunities for Industrial Symbiosis of the Industries Investigated

6.1 Waste Relevant for Industrial Symbiosis per Industry

The analysis presented in Chapter 5 reveals that among the industries investigated, only the

- food and
- textile and wearing apparel

industries generate waste which, in terms of type and amount, could become part of an industrial symbiosis project.

These types of waste are:

- organic waste from the poultry and seafood sub-industries;
- cotton, wool yarn and fabric from the textile industry; and
- wooden pallets (the amount of this type of waste is associated with higher uncertainty because not all firms reported this data with the same accuracy).

The results of the estimate of the amounts of type of waste generated at national level are presented in Table 9.

Table 9: Estimate of waste generated nationally per type of waste

industry	Solid Waste Type	amount for the 23 individual firms (t/year) Data from the	already being recovered in the 23 firms	amount estimated for IS for entire industry (t/year) Results of the scaling-up	Industrial Symbiosis opportunities
Food (poultry)	Organic waste from poultry (including offals, feathers, head, contaminated birds, feet, blood, fat)	questionnaires 6,855	questionnaires 3,000 (estimated)	7,300	Production of pet food Anaerobic digestion with energy recovery
Food (seafood)	Organic fish waste	35	No recovery at present	1,400	Production of pet food Omega oil production
Textile and wearing apparel	Cotton, yarn and fabric and woollen fluff	1,265	Almost all yarn and fabric waste is currently recycled, a small fraction is recovered as energy	8,000	Energy recovery Material recovery in the building industry
Poultry Textile Chemical	Wooden pallets	60 (this estimate is characterized by high uncertainty)	Wooden pallets are generally reused, repaired, They are sent recycled when necessary or occasionally used as an energy source	300	Energy recovery Artisanal reuse and recycling

This industrial waste assessment only highlights industrial symbiosis opportunities for industries and sub-industries analysed on the basis of on-site visits to a sample of 23 firms. However, the method presented and the data obtained could be used to develop future industrial symbiosis projects.

6.1.1 Organic waste from the food industries

The organic waste generated by the food industries and associated with specific production units could be used in the recovery of waste for pet food production, a process also known as 'rendering'. Please note that these types of waste are not included in the category of organic waste originating from the canteen or in the category of green yard waste, both of which are currently managed as waste similar to municipal waste, i.e. are deposited in the landfill.

At present, some firms in the poultry sub-industry are already undertaking organic waste recovery, while others are assessing the feasibility of this process as a new business opportunity.

As regards the scaling-up of any process related to the recovery of food materials from organic waste, it should be noted that for bio-security reasons, firms cannot accept food waste from different firms.

As a direct result of the industrial waste assessment, the seafood sub-industry is now considering to initiate a similar practice for fish waste. In the course of the industrial waste assessment, it was communicated that the seafood industry plans to expand and as a consequence, a higher amount of waste will be available which could be used to increase existing fish waste processing or to build a new processing plant.

Currently, a firm collects waste from one fish processing plant and converts it into high value added products such as omega oil and flour for pet food. In case of an increase in the amount of fish waste, this could become another opportunity for the existing plant to upgrade its capacity or a business opportunity for a new firm.

6.1.2 Cotton yarn and fabric and woollen fluff from the textile industry

Cotton and woollen waste can undergo different types of recovery:

- Material recovery, such as in the
 - textile industry;
 - construction industry, where waste can be used for the construction of panels for thermal and noise insulation.
- Energy recovery, when shredded fabric waste is disposed in coal boilers.

At present, the majority of firms sends textile waste to recycling through registered recyclers that export the waste collected.

A share of this material is already being recovered on a trial basis as an energy source in coal boilers. The firm that is active in this recovery aims to replace 500 tonnes/yr of coal annually with fabric waste. The cost of coal is around MUR 1,665 per tonne, which will result in savings of around MUR 832,000. The annual amount of coal used in the manufacturing sector has been gradually increasing over the last five years such that in 2011, the amount of coal used was 24,200 tonnes/yr and in 2015, the amount of coal used increased to 36,436 tonnes/yr (Statistics Mauritius – 'Digest of Energy and Water Statistics – 2014' and 'Energy and Water Statistics – 2015'). There may thus be scope for significant savings, especially in the manufacturing sector, thereby decreasing reliance on imported fuels. According to the estimates derived from the industrial waste assessment analysis, there is sufficient fabric waste in Mauritius to achieve this target and to support other firms in replacing coal with fabric waste.

The use of textile fibres, both cotton and wool, in the construction industry has been explored for decades. This recovery method has been found to be feasible for the production of insulating panels and concrete panels in combination with other organic fibres such as palm tree fibres, coconut husk

and sunflower stalk²². The production of panels for the construction industry could be a business opportunity for Mauritius, where housing/community buildings are growing and represents a good example of industrial symbiosis, because the materials would be recovered from different production sectors.

6.1.3 Wooden pallets for reuse and for energy recovery

Though wooden pallets do not belong to the main types of waste in the industries analysed in this study because they are mostly reused and recycled, this type of waste is nonetheless present in several of the industries analysed.

A recently opened recycling firm collects waste wood such as wooden pallets and wood from construction sites. The waste is being processed into wood pellets to be used in boilers and wood chips for horse and poultry bedding.

The industrial waste assessment can only reach preliminary conclusions on this type of waste, but it is recommended that an R&D and economic feasibility study be performed to investigate the possibility of increasing the recovery of energy from this type of wood waste.

6.2 Follow-up R&D projects and economic feasibility studies for the recovery of waste types relevant for industrial symbiosis

The results of the industrial waste assessment highlight that in the sectors investigated, R&D projects could be undertaken for the following types of industrial waste to assess the technical and economic feasibility of recovering materials and energy from waste:

- **textile material**: an R&D project could be initiated to investigate the fuel characteristics of textile waste with respect to the impact on air emissions and on energy recovery equipment (e.g. boilers): the effectiveness of fume abatement systems must be verified when the fuel composition is modified; the corrosion or slagging problems caused to the boilers must also be determined to ensure lasting operation;
- textile material: an R&D project could investigate the possibility of using cotton and wool fabrics to domestically produce building materials for thermal and/or noise insulation. The recycling sector could also be involved in this type of project.
- organic food waste: the recovery of organic waste for pet food production could be increased by connecting specific firms with industries already producing pet food in Mauritius.
- **organic food waste**: the possibility of producing omega oil from seafood waste was also investigated and it appears that this is a promising area for further R&D projects.
- The industrial waste assessment has initiated discussions between firms involved in the seafood industry where waste from industry can be used as raw material for a second one. The firms have preliminarily agreed to collaborate, however, further assessments need to be carried out, particularly to verify the future amounts of waste generated.

Examples of research and applications in this area can be found in: Binici H. et al., 2014, "An environmentally friendly thermal insulation material from sunflower stalk, textile waste and stubble fibres". Construction and Building Materials ,51, 24–33; Aghaee K., 2013. "Mechanical Properties of Lightweight Concrete Partition with a Core of Textile Waste". Advances in Civil Engineering, Vol 2013, Article ID 482310; Briga-Sa A. 2013. "Textile waste as an alternative thermal insulation building material solution". Construction and Building Materials, 38, 155–160.

- organic food waste: the technical and commercial feasibility of using organic food
 waste in energy recovery projects in connection with other types of organic waste,
 such as municipal waste collected separately, mainly using anaerobic digestion
 technologies, could also be investigated by specific research projects with a mediumterm reference.
- wooden pallets: when these tools reach their end of life, they could be used in energy recovery projects. A specific technical and commercial feasibility project is necessary to define the amount available from the entire industrial sector and the possibility of using it in energy recovery projects.

It must also be observed that the reuse of wooden pallets for the production of household objects in Mauritius has been initiated by a recycling enterprise.

6.3 Indicators for Successful Practices of Industrial Symbiosis in Mauritius

On the basis of the outcomes of the industrial waste assessment, there are different types of factors that need to be monitored to verify the possibility of applying industrial symbiosis practices in Mauritius and their effectiveness:

- 1. it is important to verify the ability of the industrial waste assessment study to advance the analysis of the possibility of applying industrial symbiosis;
- 2. following the completion of technical and commercial feasibility studies, the increase in the recovery of materials and energy from industrial waste should be monitored;
- 3. given the relevance of creating an appropriate overall framework of reference, as highlighted in the Recommendations section 6.4, a series of indicators to measure the increase in recovery from every type of waste should be elaborated.

In this respect, the technical and economic monitoring of policies has proven to be an essential tool in assessing the validity of specific policies, programmes or projects. Yet as a premise to the definition and application of indicators for industrial symbiosis in Mauritius, monitoring activities should be kept as simple as possible. To this end, a list of key indicators that can be easily collected is provided.

To verify the ability of the industrial waste assessment to advance the analysis of industrial symbiosis possibilities, the following indicators are proposed:

- 1.1 number of R&D projects carried out
- 1.2 percentage of R&D projects after whose completion actual measures/projects were undertaken.

To assess the effectiveness of industrial symbiosis practices, the changes in the practices of material and energy recovery from waste to be monitored are:

- 2.1 amount and percentage of industrial waste that undergoes segregated collection: this analysis shall be performed for each individual waste type;
- 2.2 amount and percentage of industrial symbiosis-relevant waste from which materials are recovered domestically: this analysis shall be performed separately for each waste type;
- 2.3 amount and percentage of industrial symbiosis-relevant waste from which energy is recovered domestically: this analysis shall be performed separately for each waste type;
- 2.4 amount and percentage reduction of industrial waste landfilled;
- 2.5 cost associated with the entire management of industrial waste paid by the industrial sector.

To assess the evolution of the legislative and institutional framework, and to set in place an appropriate overall framework that addresses all types of waste:

- 3.1 amount and percentage of waste landfilled: the denominator should include all types of waste collected by the public sector;
- 3.2 amount and percentage of waste collected separately: this should include dry and organic fractions;
- 3.3 amount and percentage of waste collected separately, which are being recycled;
- 3.4 amount and percentage of waste collected separately, which are used for energy recovery.

6.4 Database on Solid Industrial Waste to Support Waste Tracking and the Analysis of Indicators

The industrial waste assessment reveals that the implementation of industrial symbiosis projects could be feasible given the socio-economic case of Mauritius. It would require the systematic collection and analysis of relevant data. This project proposes a methodology for the collection and organization of industrial waste data based on a user-friendly questionnaire, the definition of process flow diagrams and the distinction of different waste fractions on the basis of recovery possibilities.

Moreover, data in Mauritius are also available from the Industrial Waste Audit Report and the Environmental Management Plans submitted by specific industries under the Industrial Waste Audit Regulation.

It is proposed for a database of industrial waste to be maintained on the availability of waste resources and to monitor the variation of relevant indicators for the performance of industrial symbiosis practices. A preliminary example of data organization and analysis in such a database is provided in Table 10.

Table 10: Preliminary proposal for values to be used in an industrial waste database

type of recovery performed in plant				
final destination plant p				
Recycler ID				
Carrier ID				
Amount of each type of wm operation (tonnes/y)	1. t/y 2. t/y			
Storage (tonnes/y)				
Current Management Operation	1. Material recovery to produce pet food 2. Landfill	Landfill: too dirty to be accepted for recycling	Landfill: too dirty to be accepted for recycling	Composted and compost to local market
Segregated Collection (yes or no)				
Physical State	Powder Sludge Solid 			
Amount Generated (tonnes/y)				
Hazardous (yes or no)				
National Waste Code				
Type of Solid Waste	Organic waste from poultry (of- fal, feath- ers, head, contami- nated birds, feet, blood, fat)	Carton boxes / paper	Plastics	Faeces and farm waste
Year of Data				
Industry sub- Industry & NSIC	Food - poultry			
Detail on Firm/ Organization	Name Address, Contact 			

When selecting the firm sample, it is recommended to do so at the fourth level of the NSIC classification and still check for the homogeneity of the firms' waste. While NSIC classifies firms according to industrial processes, there is no guarantee that the wastes resulting from these process would be the same even within the same NSIC at the most disaggregated level.

The experience acquired in the course of the industrial waste assessment as regards types of waste reveals that the adoption of a national classification system would facilitate a tracking system and all statistical operations. The EU Waste Catalogue is embedded in the EU Waste Framework Directive and is currently being used by waste practitioners to provide records of waste generation and management. The adoption of the European catalogue may not be appropriate for the current waste management situation in Mauritius, but the definition of a national waste catalogue would facilitate all waste management activities.

To track how the **total amount** of waste generated from each firm is managed, the amount in tonnes/y must be associated with every type of waste management activity. The availability of these data would also allow an estimate at the national level of the waste types sent to each waste management stream and the reconstruction of waste flow at the national level.

The tracking of waste must also be ensured by identification of each subject operation in the supply chain, such as the registered carrier and registered recyclers. Similarly, the plants performing the recovery operations need to be identified nationally and possibly also internationally, in terms of:

- Current management operation
- Final destination plant
- Type of recovery operation.

A menu for the selection of specific categories should also be provided.

7 Recommendations for Strengthening Industrial Symbiosis in Mauritius

By applying the methodology described in Chapter 4, the industrial waste assessment in Mauritius has identified specific flows of industrial waste for the selected industries, which have the appropriate characteristics and are generated in a sufficient amount to become part of industrial symbiosis activities. Material and/or energy can be recovered from these types of waste within the same industrial firm that generates them or alternatively in different firms. Moreover, material and energy can also be recovered outside the industrial premises in recovery plants where these types of waste can be used together with other types of waste that have similar characteristics.

The activities carried out within the scope of the industrial waste assessment provided a methodology for estimating the amounts and types of waste suitable for industrial symbiosis and a preliminary list of waste and recovery possibilities, but it is important to underline that in order to reach the stage of implementation, further feasibility studies are necessary to determine the most appropriate technical, economic and commercial conditions for the recovery of materials or of energy for each type of waste.

Opportunities

The results of the industrial waste assessment highlight that R&D projects could be carried out for the following types of waste in the industries investigated to assess the feasibility of expanding or creating production lines of new materials from waste:

- textile material: an R&D project could be initiated to investigate the fuel characteristics of textile waste with respect to the impact on air emissions and on energy recovery equipment (e.g. boilers): the effectiveness of fume abatement systems must be verified when fuel composition is modified; the corrosion or slagging problems caused to boilers must also be determined to ensure lasting operation;
- **textile material**: an R&D project could investigate the possibility of using cotton and wool fabrics to domestically produce building materials for thermal and/or noise insulation. The recycling industry could also be involved in this type of project.
- organic food waste: the recovery of organic waste for pet food production could be increased by connecting specific firms with industries already producing pet food in Mauritius.
- **organic food waste**: the possibility of producing omega oil from seafood waste was also investigated and it appears R&D projects in this industry could provide promising results.
 - The industrial waste assessment has initiated discussions between firms involved in the seafood industry where waste from one firm can be used as raw material in another. The firms have preliminarily agreed to collaborate, however, further assessments need to be carried out, particularly to verify the future amounts of waste generated.
- **organic food waste**: the technical and commercial feasibility of using organic food waste in energy recovery projects in connection with other types of organic waste, such as municipal waste collected separately, mainly using anaerobic digestion technologies, could also be investigated by specific research projects with a medium-term reference.

 wooden pallets: when these tools reach their end of life, they can be used in energy recovery projects. A specific technical and commercial feasibility project is necessary to define the amount available from the entire industrial sector and the possibility of using it in energy recovery projects.

It must also be observed that the reuse of wooden pallets for the production of household objects has been initiated by a recycling enterprise in Mauritius.

Constraints

In the course of the industrial waste assessment, no specific institutional or legislative obstacles that could potentially hamper these industrial symbiosis projects in its initial stages were identified. Technical knowhow and capacity among the workforce of the firms visited were also high enough to undertake the waste assessment required for industrial symbiosis. The overall policy context could nonetheless be made more conducive to industrial symbiosis and could be summarized as follows:

- strengthen the overall framework for the recovery of material and energy from every type of waste;
- support the investigation on the type, amount and characteristics of industrial waste and make the best use of information already available.

These constraints not only necessitate that the launch of industrial symbiosis projects is supported by private industrial actors, but also that the framework conditions that could improve the overall recovery from these types of industrial waste be put in place by the public sector.

Having identified these opportunities and constraints, the following recommendations for the development of industrial symbiosis in Mauritius focuses on:

- deepening the knowledge on industrial waste
- strengthening the legislative and institutional setting for industrial waste management.

7.1 Legislation

- 1. In the analysis of the current status of waste management in Mauritius presented in Chapter 2, it was observed that the objectives indicated in the Waste Management Strategy 2011-2015 were only partially achieved:
 - the analysis of the requirements for additional waste collection lorries, storage receptacles and labour force was completed;
 - the comparison of public and private collection costs is under revision;
 - the analysis of waste composition was further extended;
 - the conditions for applying the Extended Producer Responsibility to e-waste are currently being defined.

All these elements will serve as a basis for the definition of the new Waste Management Strategy, which is currently under revision.

However, it must be observed that the overall objective of increasing recycling and reducing the landfilling of municipal waste was not achieved. It is highlighted that the lack of recycling activities in the management of municipal waste reflects negatively on the possibility of expanding the recovery of materials from industrial waste.

The capability of the institutions to define and enforce strategies and policies is a leading factor in the ability to achieve the recovery of materials and energy from all types of waste and to protect public health and the environment. Thus, the results of the industrial waste assessment suggest that the analysis of the difficulties encountered in the application of WMS-2011 and of the positive elements that could be implemented to move towards an effective WM system is particularly relevant. These "lessons learnt" from the WMS-2011 could support:

- defining what the legal, economic, social and institutional difficulties encountered in the development of an effective waste management system were;
- selecting the actions that could in the short- and medium-term be activated to support waste minimization, reuse and recovery from waste;
- encouraging and overseeing an industrial symbiosis programme;
- strengthening the management of hazardous waste.

The fact that the WM Strategy is under revision is a positive factor because it provides a platform where these analyses could be developed and the necessary actions assessed.

2. The National Environmental Policy 2007 promotes a legal framework "for establishing a recycling society, regulations be established to introduce the Extended Producer Responsibility" principle. Given the relevance of the Extended Producer Responsibility (EPR) principle for engaging producers and traders in safely managing goods during their life-cycle, including waste minimization and recycling, the introduction in the legislation of the Extended Producer Responsibility Principle is indicated as a relevant element.

The fact that an e-waste management system based on the Extended Producer Responsibility (EPR) and the Polluter Pays Principle is being developed is promising.

The EPR principle may also be applied to a wider range of waste types generated by different producers; for instance, waste covered by the EPR in European Member States' legislation include batteries, vehicles and tyres that no longer have any use. In Europe, the EPR principle is also widely used in support of the implementation of the Packaging and Packaging Waste Directive (94/62/EC).

The EPR principle essentially sets the costs of waste management for companies producing goods that will generate waste once their life-time is terminated. It thus requires strong involvement of producers and/or traders in ensuring high recovery rates, and a strong commitment from the public sector to support the application of an EPR scheme (any system or scheme set up by one or several producers to implement the EPR principle). In Europe, this often resulted in the creation of sectorial PRO – Producer Responsibility Organization: a collective entity set up by producers or through legislation which becomes responsible for meeting the recovery and recycling obligations of the individual producers.

Given the high percentage of plastics present in the composition of both industrial and municipal waste that currently end up in the landfill, it is suggested that the **feasibility of extending the ERP principle to packaging** be investigated.

A recent study²³ highlighted that the EPR's economic and technical performance varies considerably across EU member states, and that not all EPR schemes adopted result in an effective increase in waste recovery.

Moreover, the study observed that "no single EPR model emerges as the best performing and the most cost-effective". Mainly because "costs and performance are influenced by many factors, including factors external to the design and implementation of the EPR scheme, for example: population density and country geography; historical development of the WM infrastructure; value of secondary materials on the national market; awareness and willingness of citizens to participate; existence of complementary waste policy instruments, especially economic instruments like pay-as-you-throw schemes and landfill taxes."

The conclusion of the European EPR comparative study suggests the necessity to perform a thorough feasibility study in Mauritius with the aim of selecting the elements that allow the development of a specific ERP approach for each waste type, which could be most effective in the national context.

3. The results of the industrial waste assessment also underline the relevance of providing a unique legal definition of waste and introducing a classification of solid waste by their origin: the distinction by origin – which might include household; commercial (restaurants and shops); business; industrial; construction & demolition; health and sanitation; agriculture – could be useful in subsequent pieces of legislation, in separating responsibilities and costs between households and other waste generators.

Distinguishing between industrial and household waste could be particularly relevant for keeping the costs associated with the management of each waste stream separate.

At the same time, this distinction should not affect the goal of creating a waste management framework in which different waste streams can be integrated – i.e. collected together and/or treated in the same plants – to enhance the recovery of materials and energy. It has in fact been observed²⁴ that the integration of different waste streams increases waste management efficiency because it favours an economy of scale when planning and operating treatment plants.

Table 11 shows a partial list of definitions taken from the EU Framework Directive on Waste (2008/98/EC), which is included here to highlight some relevant terms that could be defined by future legislative actions in the Mauritian context.

[&]quot;Development of Guidance on Extended Producer Responsibility (EPR) – Final Report" European Commission – DG Environment 2014.

²⁴ CIWM UK "Delivering Key Waste Management Infrastructure :Lessons Learned from Europe" Final Report November 2005.

Table 11: Partial list of definitions taken from the EU Framework Directive on Waste (2008/98/EC)

Waste	Any substance or object that the holder discards or intends to or is required to discard
Similar Waste	Waste which in nature and composition is similar to household waste, even if from other origins
Hazardous Waste	Waste which displays one or more of the hazardous properties listed in an appropriate regulation: such as H1-explosive; H4-irritant; H 7-carcinogenic, H 10-toxic for reproduction
Waste Management	The collection, transport, recovery and disposal of waste, including the supervision of such operations and the after-care of disposal sites, including actions taken as a dealer or broker
Responsibility for Waste Management	The conditions of responsibility for each producer of a different type of waste may be specified
	It may also be decided in which cases the original producer is to retain responsibility for the entire treatment chain or in which cases the responsibility of the producer and the holder can be shared or delegated among the actors of the treatment chain
Bio-Waste	Biodegradable garden and park waste, food and kitchen waste from households, restaurants, caterers and retail premises and comparable waste from food processing plants
By-Product	A substance or object resulting from a production process, the primary aim of which is not the production of that item, may be regarded as not being waste but as being a by-product only if the following conditions are met:
	(a) further use of the substance or object is certain;
	(b) the substance or object can be used directly without any further processing other than normal industrial practice;
	(c) the substance or object is produced as an integral part of a production process;
	(d) further use is lawful, i.e. the substance or object fulfils all relevant product, environmental and health protection requirements for the specific use and will not lead to overall adverse environmental or human health impacts.

4. A clear legislative framework is essential for providing each actor of a WM system with a clear indication of his/her functions and the understanding of his/her relationship with institutions and enforcing agencies. **Clearly defining different waste management phases in legislation is** of high relevance.

A relevant example is the current definition of disposal which states that "in relation to waste, it includes the sorting, carriage, transportation, treatment, storage and tipping above or underground, and the transformation operations necessary for its recovery, re-use or recycling". It is highlighted that for policy clarity and accuracy in the planning process and in practical operations, the term 'disposal' should only be associated with the last step of the waste hierarchy, i.e. landfilling.

The lack of specific definitions has an impact on the understanding of different actors of the elements that compose an integrated WM system and might thus negatively affect their WM capabilities.

In this respect, it may also be useful to insert the definition of waste management hierarchy in legislation: a widely used element of national and regional policy, considered the basis of effective WM practice. Below is the definition of waste hierarchy provided by UN Environment²⁵, moving from the most desirable option towards the least desirable one:

²⁵ UN Environment, CalRecovery. 2005. "Solid Waste Management - Volume I".

- Prevent the generation of waste or reduce the amount of waste generated.
- Reduce the toxicity or negative impact of waste being generated.
- Reuse the materials recovered from the waste stream in their current forms.
- Recycle, compost or recover materials for use as direct or indirect inputs to new products.
- Recover energy by incineration, anaerobic digestion or similar processes.
- Reduce the volume of waste prior to disposal.
- Dispose of residual solid waste in an environmentally sound manner, generally in landfills.

Table 12 provides an example of definitions for the main WM operations which enter solid WM (taken from EU Directive 2008/98/EC).

Table 12: Example of definitions for the main WM operations that enter solid WM (taken from EU Directive 2008/98/EC)

Prevention	Measures taken before a substance, material or product has become waste which reduce:
	(a) the quantity of waste, including through the reuse of products or the extension of the life span of products;
	(b) the adverse impacts of the generated waste on the environment and human health; or
	(c) the content of harmful substances in materials and products
Collection	The gathering of waste, including preliminary sorting and preliminary storage of waste for the purposes of transport to a waste treatment facility
Segregated collection	The collection in which a waste stream is kept segregated by type and nature so as to facilitate specific treatment
Reuse	Any operation by which products or components that are not waste are used again for the same purpose for which they were conceived
Treatment	Recovery or disposal operations, including preparation prior to recovery or disposal
Recovery	Any operation of which the principal result is waste serving a useful purpose by replacing other materials which would otherwise have been used to fulfil a particular function or waste being prepared to fulfil that function in the plant or in the wider economy
Recycling	Any recovery operation by which waste materials are reprocessed into products, materials or substances whether for the original or other purposes. It includes the reprocessing of organic material but does not include energy recovery
Disposal	Any operation which is not recovery (even where the operation has the reclamation of substances or energy as a secondary consequence).

7.2 Strategies at National Level

The measures necessary to implement these recommendations which support the definition and implementation of a national WM strategy might require conducting R&D projects to assess the technical, economic and commercial feasibility of adopting specific organizational solutions (such as segregated collection) or selecting specific technologies and building the necessary plants.

5. Given the relevance industrial waste and other types of waste could have in the recovery of energy, it appears relevant to propose that the WM strategy under revision should be coordinated with the National Energy Strategy which is based on the relevance of increasing the use of renewable energy.

Not all types of waste can be included under the classification of renewable energy sources. In fact, only organic waste is considered a source of renewable energy as it is carbon neutral. However, non-organic waste can also be considered for energy recovery as long as it replaces fossil fuels. Nonethless any waste to energy strategy needs to ensure that air pollution mitigation measures are put in place.

An effective **WM strategy can contribute to the reduction of greenhouses gas emissions**; this is due to the:

- recovery of secondary materials from waste, which reduces emissions associated with the production of raw materials;
- recovery of energy from 'renewable' fractions of waste which substitutes the generation of energy with fossil sources;
- reduction of biogas emission from decreasing the disposal of biodegradable waste to landfill;
- efficient recovery of energy from the biogas emitted from the landfill body.
- 6. To better enable identification of the conditions that favour the recovery of materials and energy from waste, the WM national strategy should investigate the feasibility of developing a framework supporting the integrated management of municipal and industrial waste flows.

The recommendation deriving from the results of the industrial waste assessment is that industrial waste should be clearly distinguished in terms of cost from household and commercial waste. However, in the management of industrial waste and municipal waste, similar waste in terms of type and characteristics, even if of different origin, should be integrated in the recovery of materials and energy.

It has been observed²⁴ that coordinated collection and treatment of waste from different origins which are similar in type and characteristics (such as plastics or biodegradable waste) is a factor increasing policies' effectiveness: in fact, the integration of different waste streams allows for the realization of treatment plants which can reach a scale sufficient to being economically profitable.

7. The amount of waste that can actually be recycled is strictly dependent on the quality of the waste streams that reach recycling plants, because flows of low quality containing more than a single waste fraction produce high percentages of rejects and operation costs. This constraint has led WM planners and legislators to support the setting in place of 'segregated collection' schemes, which favour the collection of cleaner fractions (reduce the percentage of extraneous fractions).

Therefore, even in Mauritius, it is relevant to investigate the technical feasibility and costs of making the segregated collection of organic waste mandatory for both household and industrial waste, which are not already segregated. This step is relevant for two main reasons:

- as a consequence of the impact on the environment and the use of valuable land, the landfilling of biodegradable waste should be eliminated or strongly reduced;
- organic waste of high quality for composting can only be obtained when segregated collection is being performed: if the segregated collection of organic waste were performed for either household/commercial and industrial waste within the firms' premises, these 'clean' flows of different origin could merge and make the recovery of organic material through composting or of energy through anaerobic digestion more cost effective. The goal of assessing anaerobic digestion feasibility was already established in WMS 2011.

7.3 Institutional Setting

8. Currently, as briefly discussed in Chapter 2, the WM legislation is distributed in acts issued by the Ministry of Environment and the Ministry of Local Government; moreover, the enforcing agency for different parts of the legislation is not always the same office.

As observed in the recommendations on the definition of waste and the WM phases, the industrial waste assessment highlights the relevance of:

- homogenizing waste legislation among different ministries;
- updating all acts to adapt to the most recent amendments to facilitate understanding of duties and guidelines;
- avoiding duplication and speeding up approval processes relevant to industrial waste management by better **defining institutional responsibilities**.

Difficulties in rapidly implementing the current legislation were registered by the industrial waste assessment when several firms highlighted both difficulties in interpreting the legislative framework and the fact that approval times can be rather long.

At the same time, the enforcing agencies registered difficulties in keeping up with the monitoring of Industrial Waste Audit Reports and organizing and analysing the data related to industrial waste, as further discussed in the Recommendations section on the Industrial Waste Audit Report.

For the effective implementation of WM legislation, including the relevant controls on industrial activities, it is essential that legislation clearly defines the functions of each specific institutional entity and avoids any duplication in functions.

In the case of Mauritius, this translate into:

- the national level taking a leadership role, performing functions such as:
- defining, also with the updating of the WM strategy under revision, the planning capability for the development of the necessary infrastructure for effective WM;
- coordinating the actions of local authorities in order for different collections schemes to contribute to an increased recovery from waste;

- providing advanced technical guidelines for the different WM phases in order for different actors to provide services that reach benchmarking standards;
- strengthening the resources and action capability of the offices relevant for WM planning and the evaluation and monitoring of the Industrial Waste Audit Report;
- provide local authorities with sufficient funding and resources to modify the collection system to reach recycling goals.

A positive element could be provided by **determining** in the legislation a **time period within which authorization request** of private actors are answered (for example, 60 days): in this respect, the possibility of reducing the times for monitoring the Environmental Management Plan seemed to be of relevance in the course of the industrial waste assessment.

With respect to institutional setting, it might also be relevant to highlight that public offices should not perform functions that could become conflicting. Effective WM requires distinguishing among the following specific functions:

- definition of national and local WM strategies, including waste minimization programmes;
- monitoring the effectiveness of policies;
- enforcement and monitoring activities with respect to private actors;
- performance of operation activities for:
 - collection services,
 - different waste management facilities: transfer stations, landfill, composting plant, further treatment plants which will be built.

For instance, the same office should not define the policies and at the same time be the office that monitors the implementation of policies, as these are conflicting functions. On the basis of these considerations, it is proposed that the functions and activities of the institutional planners should be separated from those of the subjects that perform WM operations and from those of the enforcing agency.

In the case of Mauritius, this would mean:

- strengthening the WM policymaking ability of the Solid Waste Management Division of the Ministry of Environment;
- while separating the function of monitoring, maybe through the creation of a **specific Enforcing Unit or Agency**.
- **9.** One relevant aspect of the **monitoring of policies** is the use of specifically developed **indicators**. In section 6.4, a series of indicators is proposed to monitor the:
 - ability of the industrial waste assessment to advance the analysis of industrial symbiosis possibilities
 - effectiveness of industrial symbiosis projects in changing the practices of material and energy recovery from waste
 - evolution of the legislative and institutional framework and the setting in place of an appropriate overall framework which addresses all types of waste.

7.4 Industrial Waste Audit and Industrial Waste Database

10. During the on-site firm visits, it was registered that the firms' management perceived the Industrial Waste Audit Regulation as complex and that repetitive data collection steps were being performed resulting in the same data being derived in different formats (also for the Environmental Impact Assessment Licence). At the same time, it was also noted that the monitoring of the Environmental Monitoring Plan by the enforcing agency faces serious difficulties mainly related to the limited human resources available.

It is therefore recommended that in order to facilitate the exchange and discussion:

- the relevant stakeholders, including all relevant ministries, research institutions and representatives from industrial organizations review the procedures relating to the Industrial Waste Audit. This review should be carried out with the aim of simplifying, on the one hand, the fulfilment of duties by the industries and, on the other, the monitoring and enforcement activities of the public sector;
- in particular, it is recommended that the Ministry of Industry, Commerce & Consumer Protection participates in the technical Industrial Waste Audit Committee. The Ministry of Industry, Commerce & Consumer Protection could, in fact, perform the effective function of interfacing knowledge and the exchange of needs between firms and the Ministry of Environment;
- capacity building be provided to the Industrial Waste Audit Committee members to:
 - · analyse the input-output data gathered by the Industrial Waste Audit forms;
 - assist in resource optimization and industrial waste minimization;
 - support industries in building new opportunities of recovery from waste;
 - develop a waste database for industrial waste.
- 11. Increase the capability to use the results of Industrial Waste Audit Reports and assess the feasibility of setting in place a database on industrial waste.

The revision of the Industrial Waste Audit reporting process aims to expedite the filling in of the form and ensuring a guick monitoring activity.

The data contained in the Industrial Waste Audit available at the Ministry of Environment is already significant and the data collected during the industrial waste assessment could be used to define the structure of an industrial waste database.

It is thus proposed that the Technical Committee supports the action to be performed by the Ministry of Environment of analysing the feasibility of using the data already available in terms of industrial waste type, origin and amount. This measure should be aimed at initiating the implementation of a specific **database on industrial waste**.

7.5 Industrial Organizations' Pro-Active Involvement in Capacity Building and R&D Projects

12. A Project Steering Committee, co-chaired by the Ministry of Industry, Commerce & Consumer Protection and Business Mauritius, comprising experts from UNIDO and representatives from the Ministry of Environment, S.D, Disaster & Beach Management and other national stakeholders oversaw the implementation of the industrial waste assessment and provided views and comments on the report.

The **Steering Committee will remain in operation** because all participants felt that it plays a relevant role in supporting the implementation of industrial symbiosis activities highlighted by the industrial waste assessment. These measures will be carried out depending on funding availability.

13. The results of the study showed that the methodology adopted (see Chapter 4) was successful in defining an initial list of types and amounts of waste that could undergo industrial symbiosis.

It also showed that the majority of firms addressed and visited during the industrial waste assessment have the capacity to carry out feasibility studies and to increase the recovery of materials and energy from the waste they generate.

However, the industrial waste assessment's results also highlight the need to apply the proposed methodology to the analysis of waste types and total amount generated in each industry investigated and the relevance of launching R&D projects and technical and commercial feasibility studies using an extended database.

R&D projects could also be carried out to investigate whether segregated collection in specific industries could increase the amount of waste available for industrial symbiosis.

The favourable conditions registered in several of the firms visited might not yet be found in smaller firms, and it is therefore recommended to assess whether SMEs would need **support** from industrial organizations in terms of capacity building and feasibility studies and in terms of where to find a market/output for their waste. SME participation could be properly addressed through the involvement of the Ministry of Business, Enterprise and Cooperatives.

14. As briefly described in section 3.7, several recycling enterprises are operating in Mauritius; they face difficulties in conducting such activities on an island: this condition often makes it difficult to reach a sufficient amount of waste to make domestic recycling economically meaningful. This industry needs to therefore be supported by the creation of a policy framework that addresses the specific territorial conditions, where the search for innovative organization and technical solutions is particularly relevant.

To facilitate the relationship with institutional offices and to become an effective partner in the support of innovation programmes, the **recyclers** already active in Mauritius could **establish a Recyclers Association**. The structure and type of recyclers association is currently being discussed.

7.6 Cost and Finance of WM

15. As the evidence shows and as pointed out in every WM policy document²⁶, money matters. Thus, establishing well-functioning, transparent, full-cost accounting systems should be a priority wherever they do not yet exist²⁷.

The economic aspects of WM are particularly relevant when, as is the case in Mauritius, WM is to move from simple collection and landfilling of waste to a more integrated WM system aimed at increasing the recovery of 'value' contained in the waste. The fact that Mauritius is an island might result in an increase in cost due to many factors, among them the lack of available land and the constraints to recovering materials domestically.

Moving towards more effective WM organization solutions (such as the segregated collection of specific waste streams) and the adoption of technologies to recover materials and energy while reducing environmental impacts are very expensive goals.

It is thus underlined that the implementation of a more effective WM system can only be achieved step by step and it will take time. Some measures can be implemented quickly, while others will have to be delayed to the medium term.

Any shift towards more integrated and environmentally sound WM requires a clear understanding of the costs and revenues associated with WM. At the same time, the impacts of inactivity on the environment and on the socio-economic realities must also be considered under the costs.

Costs are associated with every step of WM, such as:

- collection
- transport
- building and operation of transfer stations
- building and operation of every plant dedicated to the recovery of materials or energy
- building and operation of landfills.

Revenues for the WM system can be associated with the selling of:

- secondary materials and the compost recovered from waste
- energy or energy vectors recovered from waste.

Revenues associated with materials are subject to the volatility of international markets and can quickly change, affecting investments' effectiveness and return periods. The cost of organizing collection and recycling activities is only partly recovered by the revenues from selling the recycled materials.

²⁶ UN Environment, ISWA, 2015, "Global Waste Management Outlook".

²⁷ UN Environment, 2013, "Guidelines for national waste management strategies: moving from challenges to opportunities".

The issues of cost and revenues associated with WM are relevant to industrial symbiosis for two reasons:

- on the one hand, the cost the public incurs for the management of industrial waste must be accounted for;
- on the other hand, if each enterprise is aware of the costs of the management of its waste, for example, through the use of fees/levies associated only with WM, the enterprise is incentivized to minimize, reuse, recycle or recover energy from the waste it generates before it disposes it in a public landfill.

What is relevant to industrial symbiosis is that in the course of the industrial waste assessment, the cost incurred by the public for the collection and landfilling of industrial waste could not be identified.

This is attributable to the fact that with some exception, local authorities are not involved in the collection of industrial waste. Firms in general organize the transport of waste to transfer stations by requesting the service of registered carriers or by registering their own vehicles: it thus becomes difficult to determine the amount of industrial waste entering public WM.

The WMS-2011 states that with respect to the coverage of costs, "it is widely acknowledged that waste producers should be made to pay (through user charges) the full costs of the services and facilities required to manage their wastes." At the same time, it recognizes that "such a policy cannot be introduced overnight."

The WMS-2011 also states that "the first ones to be targeted are the industries and commercial activities. It is thus proposed to introduce waste disposal fee at transfer stations and the landfill sites for industrial and commercial operators." Moreover, "we are aware that the imposition of the charging scheme may give rise to more illegal dumping. It is recommended that the penalty for illegal dumping be raised substantially".

These measures have not yet been implemented.

The recommendations relating to the current cost and finance for WM in Mauritius are:

- carry out a detailed analysis of the structure of the costs incurred by the public to determine the contribution waste of different origins has on the different steps currently being performed:
 - · collection by local authorities
 - transport and bulking at transfer stations
 - transport to landfill
 - management of the landfill
 - enforcing activities;
- a waste tax/fee should be applied to all waste producers, which could vary according to origin of the waste. In Mauritius, Council taxes already include a WM tax, hence this component of taxation should be removed from the general Council tax.
- It is also noteworthy that in the transition from a WM system based on landfilling to a more infrastructure-focused WM system, aiming at achieving a high level of recovery from waste, the introduction of a waste fee must include an analysis of the possibility of differentiating taxes/fees on the basis of family income.

- Any relevant changes take time to manifest their effects and full cost recovery might not be an objective for even the medium term. In fact, "cost recovery is possible where there is a demand for a service (e.g. primary waste collection) or a product, and is increasingly more difficult if activities are policy-driven (such as environmentally sound treatment and disposal). Full cost recovery is more affordable as income levels increase, even though the absolute costs also increase" (Global Waste Management Outlook, 2015).
- 16. The estimate of the types and amount of industrial waste generated in Mauritius that could form part of industrial symbiosis projects reveals that activities related to energy recovery from waste could also be included. This possibility highlights the need to set in place legislation that stipulates the necessary environmental standards and monitoring procedures.

At the same time, the conditions that guarantee the commercial feasibility of energy recovery projects must be clearly assessed. For this reason, the results of the industrial waste assessment highlight the need to clarify the mechanism and conditions through which feed-in tariffs could be set in place and obtained by private investors.

In this respect, the newly set up Mauritius Renewable Energy Agency (MARENA) within the Ministry of Energy and Public Utilities is mandated to devise incentive mechanisms, including subsidization mechanisms based on the principle of competitiveness and specific technologies, as per Section 5 sub-section (h) of the MARENA Act 2015.

Moreover, this project has been informed of the setting up of the Utility Regulatory Authority (URA) that will be responsible for regulating tariffs in the future (as per the URA Act 2005).

7.7 Recommendations Table

Table 13 summarizes the recommendations of the project and indicates the WM actors responsible for its implementation:

Table 13: Recommendations

		Recommendation (R)	Responsible WM actor	Time Frame
	1	Analysis of the lessons learnt in implementing WMS-2011: difficulties encountered and selection of positive factors	MoE MoLG Local Authorities	Short term
Legislation	2	Assess the feasibility of adopting extended producer responsibility schemes to packaging besides WEEE	MoE MoFED	Medium term
	3	Provide a unique legal definition of waste	МоЕ	Short term
	4	provide a clear legal definition of each WM phase	MoE and MoLG	Short term
WM Strategy	5	Integrate the WM strategy with the energy strategy and assess the role of efficient WM in reducing greenhouse gas emissions	MoE MEPU	Short term
please note that this recommendation also requires the	6	Integrate industrial flows of similar characteristics with flows of municipal waste in recovery and treatment processes	МоЕ	Medium term
undertaking of R&D projects	7	Feasibility study for the introduction of segregated collection of organic waste for municipal waste and in selected industries	MoE MoLG BM	Short term
Institutional Setting	8	Homogenize waste legislation and better define institutional responsibilities Consider the possibility of creating a single	MoE MoLG MoH	Medium term
	9	enforcing agency Monitoring of policies based on specific indicators	MoE	Short term
Industrial Waste Audit and Database	10	Revise industrial waste audit procedures and forms	MoE	Short term
Database	11	Set up a database on industrial waste	МоЕ	Medium term
Industrial Organizations Pro-Active	12	The SC will remain operational to support R&D and implement recommendations	Mol / BM	Short and medium term
Involvement in Capacity Building and	13	Capacity building towards other firms and SMEs	Mol / MoE /MoBEC BM	Short and medium
R&D Projects		Support further research & development projects	Research institutions	term
	14	Establish recyclers association	Recyclers /BM Mol / MoE	Short term
Cost and Finance	15	Define the structure of WM cost and the cost of managing industrial waste incurred by the public sector Separate WM taxes from other taxes	MoE MoLG MoFED	Short term
of WM	16	Clarify mechanism for feed-in tariffs	MEPU MoFED MoE	Medium term

The indication of the period of time in which the recommendations could be realized is only meant as an indication of the priority of the components that could support the extension of industrial symbiosis practices in Mauritius' industrial sector.

The analysis of the lessons learnt in implementing the first WM strategy (WMS-2011) (R1) and the revision of the Industrial Audit Procedures (R10) appears highly relevant as an exercise to highlight the obstacles towards the development of a more integrated waste management system and, on the other hand, to quickly design solutions relevant to industrial waste recording.

The implementation of a waste collection organization which supports the segregation of different waste fractions (R7), the consolidation of an industrial sector engaged in the recycling of materials (R14) and the extension of practices of environmentally sound energy recovery from waste (R5) are particularly relevant.

Annex I: List of All Companies in the Three Sub-Food Industries

The list of companies included in the calculation of the turnover for the three sub-industries was based on the list of companies provided by the Statistics Mauritius for 2013 and – following an internet survey of the main characteristics of each firms' production – the relevant companies according to their products were identified.

The list of companies included in the calculation of the turnover of the three sub-industries is shown in the following table. The total value (in MRP) used for the scaling-up estimates is also included.

For the poultry sub-industry:

Poultry Companies							
Chicken Master Co. LTD							
Fast Foods LTD							
Gourmet Foods LTD							
Montida Poultry LTD							
O2 Processing Co. LTD							
Poulet Arc-En-Ciel LTD							
Avipro Co. LTD							
New Maurifoods LTD							
Innodis LTD							
Total turnover = 5,798,562,032							

For the bottling and beverages sub-industry

Bottling and Beverages Companies
Faucon Products LTD
Food Canners LTD
La Laiterie de Curepipe LTD
Mauritius Oil Refineries
Oriental Foods LTD
Ramdenee Edible Oil Products LTD
Mauritlait Production LTD
SEBNA
Total turnover = 2,974,175,469

For the seafood sub-industry:

Seafood Companies							
Aurifla LTD							
Indico Canning LTD							
Marine Biotechnology Product LTD							
Mer des Mascareignes LTD							
MTC Seafood LTD							
Prince Tuna (Mauritius) LTD							
Seskel Enterprises LTD							
Ferme Marine de Mahebourg LTD							
Convenience Food LTD							
Ocean Products LTD							
Tuna Processing Services Indian Ocean LTD							
English Bay Co. LTD							
Total turnover = 8,174,054,643							

Annex II: Questionnaire

Attachment 1: Copy of the Questionnaire Provided to Each Firm Visited On-Site

Please note that in order to understand the entire production and waste management process, the questionnaire also collected data on wastewater (type and amount), but only solid wastes were included in the estimates relevant for industrial symbiosis.

INDUSTRIAL WASTE FLOW ASSESSMENT DATA COLLECTION QUESTIONNAIRE

	Organisation data
SECTOR	
Company / Plant NAME	
Company / Plant ADDRESS	
Contact person for IWA	
Contacts (phone, email)	
Reference production year	
Date of on-site visit	
	Data on productions useful to assess flows at the national scale
Type of industry (SME, medium,)	
Overall production	describe per EACH PRODUCTS the amount/units of product produced in the year
Number of employees	
Turnover (if available)	

Description of the products and identification of main production units

Please provide a brief textual description of activities and products

Description of the whole production system by its main production units, including waste management transport outside the firm	This section requires the drawing of process units and of their connections, to reconstruct the whole production system: each process has to be described in terms of input and output, of material (and energy if possible)	MAP of the firm with identification of main production units and of points of W generation (if not sensitive data)	Pictures of units can be usefull. Pictures of wastes containers and their positions are also very usefull.

Data Method used for qu documents, estimate Material	Method used for quantitification (such as documents, estimates form experience,) Material Used for PRODUCT Process Unit	Amount of IN	Amount of INPUT materials for each production unit Amount (specify Source units: kg, tons)	Source	Source Transport mode	Comments
cotton thread water						

			Sludges destination				
			Sludges (m3 or ton)				
luction unit			reused within type of treatment Sludges (m3 or firm (m3) /discharge both ton)	- vaos ebivoad eseela)	of laboratory	analysis if available)	
WASTEWATER OUTPUT: provide data for each relevant production unit			reused within firm (m3)				
T: provide data for			m3 / year				
STEWATER OUTPU			m3/h				
WASTEV	Data source	Method used for quantitifcation (such as documents, estimates form experience,)	Hazardous (yes/no)				
	Data	Method used for qu documents, estimate	Wastewater Discharge				

	** optional information			Cost of waste managem							
	combustible or non-			Comments	e.g. proportional to	production	ө.д. аvегаде уеаг				
	non-organic; inert;			Facility / Plant of destination							
	on-H; organic and r			Current W Management	landfill	recycling	energy recovery				
oduction unit	nd packaging; H and non		,	Frequency of waste generation	e.g every six months						
SOLID WASTE sent to WM: provide data for each relevant production unit cossibility of RECOVERY: distinguish between production waste and packaging; I combustible				from Unit							
VM: provide data for	distinguish between pro c	/: distinguish between p	Y: distinguish between		,	Amount (specify units: kg, tons)					
D WASTE sent to V	ility of RECOVERY:			Hazardous (yes/no)							
ITOS	waste description must address the possibility of RECOVERY: distinguish between production waste and packaging; H and non-H; organic and non-organic; inert; combustible or non-combustible	Data source	Method used for quantitifcation (such as documents, estimates form experience,)	PHYSICAL STATE (bulk, flakes, dust,)							
	* waste description	Data :	Method used for qu documents, estimate	Waste TYPE		** describe with as	pakp '6' e a dyed	cutting of cottons; type of organic material;	containing solvents;		

PLEASE NOTICE: if any laboratory analysis has been performed on the wastes or wastewater discharge(s), please provide a summary of the most recent data and the specific method by which sample(s) were taken. Attach sketches, plans, and more if usefull.

WASTE COLLECTION and TRANSPORT		points Collection STORAGE and frequency of containers CONDITIONS and frequency of destination (optional)	e.g. monowaste	e.g. which wastes are mixed		WASTE to RECYCLING (material recovery) from each production unit			nit Amount Type of recovery Destination (km) Comments	e.g. proportional to production		WASTE TO ENERGY RECOVERY for each production unit			nit Amount Type of recovery Destination (km) (es.		
WASTE COLLECTION at		Collection points Containers Containers Containers (relevant for quali	e.g. monowaste	e.g. which wastes are mixed		CLING (material recovery) fron			from Unit Amount			ASTE TO ENERGY RECOVERY			from Unit Amount		
		(Yes/No)				WASTE to RECYCLING		ation (such as experience,)	Hazardous from Ur (yes/no)			WASTET		ation (such as experience,)	Hazardous from Ur (yes/no)		
	Data source	Waste handling SORTING					Data source	Method used for quantitifcation (such as documents, estimates form experience,)	Waste to MATERIAL recovery				Data source	Method used for quantitification (such as documents, estimates form experience,)	Waste to ENERGY recovery		

ruse in Hion (only if	Data source	Energy type INPUT to which Unit known)			
		it (if Consumption //year			

	MO
	SS.
	ĕ
	p d
	ŧ
	ų.
	Ę
	Pesc
	as c
	nts
	<u>.</u>
	sion.
	miss.
	at e
2	SUC
2	SSic
	emi.
	s of
١	lysie
	ana
	ory
	orat
	lab
	y of
	8
	9
	DIO.
	Se
	plea
	ple
	aila
	lf av
	_



The Partnership for Action on Green Economy (PAGE) supported the Mauritian government in the identification of the industrial wastes that could become part of industrial symbiosis programmes. The outcome of this industrial waste assessment provides the quantification at the national scale of different waste types - generated in the main selected industries of Mauritius - that can be reused, recycled or from which energy can be recovered, by the same or a different industry. Specific opportunities to set up industrial symbiosis activities and expand the sectors of recovery from waste are identified. The review of the legislative and institutional framework for waste management identified constraints impacting on the recovery of materials and energy from industrial solid waste. A set of recommendations - giving relevance to discussions involving several stakeholders - is presented addressing relevant policy issues.

For further information:

PAGE Secretariat UN Environment Economic and Trade Branch 11-13 Chemin des Anémones CH-1219 Chatelaine-Geneva Switzerland

- www.un-page.org
- twitter.com/PAGEXchange
- facebook.com/greeneconomyunep
- un-page.org/newsletter













